NORTHWEST ARKANSAS PRIORITY ACTION PLAN SUPPLEMENT

Prepared for:

Northwest Arkansas Regional Planning Commission
Springdale, Arkansas

Fayetteville-Springdale-Rogers, AR Metropolitan Statistical Area (MSA)

Benton, Washington, and Madison Counties

December 2023

Rev. 1 January 2024 Rev. 2 February 2024

Olsson Project No. 023-04937



TABLE OF CONTENTS

1.	Introduction	1
2.	Measure #1: Transportation Sector	1
3.	Measure #2: Waste, Recycling, and Sustainable Materials Sector	5
4.	Measure #3: Carbon Removal Sector	8
5.	Measure #4: Buildings Sector	.12
6.	Measure #5: Energy Sector	.15
Re	ferences	18

APPENDICES

Appendix A - Greenhouse Gas Approximation Summary

Appendix B – LIDAC/LIRC Summary

Appendix C - Stakeholder and Public Engagement Summary

023-04937 ii

1. INTRODUCTION

The Arkansas Department of Energy and Environment (ADEE) allocated funding from the Climate Pollution Reduction Grant (CPRG) planning grant and entered a Memorandum of Understanding (MOA) with Northwest Arkansas Regional Planning Commission (NWARPC) for NWARPC to develop a Priority Action Plan (PAP) Supplement. According to the MOA, this PAP Supplement is to include proposed carbon reduction measures and supporting information that the ADEE will use as they develop a statewide PAP for submittal to Environmental Protection Agency (EPA) by March 1, 2024. The PAP provides the basis for eligible entities to pursue CPRG implementation grant funding from the EPA, with implementation grant applications due to the EPA by April 1, 2024. Implementation grants are only awarded for projects that support the measures included in the PAP.

NWARPC hired Olsson to provide support in the development of the PAP Supplement. Olsson's support included: project management; a review of regional documents and plans related to decarbonization; conducting a Low Income and Rural Community (LIRC) assessment; conducting a greenhouse gas (GHG) approximation; developing a community engagement plan; conducting stakeholder and public engagement; and evaluating measures for inclusion in the PAP Supplement. Based upon these activities, NWARPC has developed the following measures for the ADEE's consideration in the PAP. Supporting information is included in appendices for the GHG regional approximation, the LIRC analysis, and stakeholder and public engagement. The order in which these measures are listed is based on the perceived feasibility and regional interest in implementing these measures. For the purposes of this plan, "low-income and disadvantaged community (LIDAC)" and "low-income and rural community (LIRC)" are used interchangeably.

2. MEASURE #1: TRANSPORTATION SECTOR

The proposed measure for inclusion in the Arkansas PAP is as follows:

Reduce automobile trips and incentivize more efficient and lower/no emission modes of transportation by:

• Expanding infrastructure such as bicycle facilities, transit stops, sidewalks, and other active transportation supporting infrastructure.

- Developing and implementing low/no emission ridesharing and e-bike programs, with priority given to LIRC communities.
- Updating/adopting building and zoning codes to encourage walkable, bikeable, and transit-oriented development.
- Upgrading vehicle fleets by replacing internal combustion engine vehicles with low/no emission vehicles.
- Incentivizing eligible agencies, businesses, and individual automobile owners to purchase low/no emission vehicles and associated infrastructure, with priority given to LIRC communities.
- Expanding supporting infrastructure for electric vehicles (EVs), including bus fleets.

Rationale for Measure

Approximately 24% of the greenhouse gas emissions in Northwest Arkansas (NWA) come from the transportation sector. Expanding opportunities for alternate transportation mode choices and promoting the electrification of vehicles and bicycles provides greater options for Arkansans, many of whom will choose a cleaner mode for travel. The public engagement survey shows that transportation and energy sectors were rated the highest. Specific initiatives that community members and stakeholders mentioned through the series of engagement meetings were things like incentive programs (including high-occupancy vehicle lanes), the electrification of vehicle fleets for cities and the University of Arkansas, development codes, and infrastructure improvements such as charging stations and bus stops. Additional information from the public and stakeholder engagement activities is summarized in Appendix C. While the survey touched on a significant breadth of transportation sector components that the NWA community is interested in, the identified regional need boiled down to transportation *choice*. By increasing the availability of viable alternate modes of transportation, expanding EV infrastructure, and eliminating cost barriers to low/no emissions vehicles (from light- to heavy-duty), residents and visitors have greater access to clean mobility options.

Investments in equitable transportation infrastructure is a key pillar of both the Infrastructure Investment and Jobs Act (IIJA) as well as the Inflation Reduction Act (IRA). Multiple grant programs through the Department of Transportation, such as the Reconnecting Communities Pilot (RCP) Program and Neighborhood Access and Equity (NAE) Grant program, provide funding to support equitable access to community facilities and anchor institutions and safer roads and streets that can incentivize the use of alternative modes of transportation. Further, federal grant

Project No. 023-04937

December 2023

and tax credit programs can aid in the transition of commercial vehicles, heavy-duty, and school bus fleets to low or no emission vehicles. These, coupled with the Federal Highway Administration's electric vehicle (EV) charging infrastructure programs, can aid in the adoption and transition to low or no emission vehicles. However, opportunities exist for the development of a ridesharing and e-bike rebate program targeted at LIRC communities.

Anticipated Workforce Needs

Implementation of these transportation measures requires a skilled workforce that has expertise in planning, engineering, design, and development. Workers skilled in project management will be essential for successful deployment of transportation programs that may come out of CPRG funding opportunities. Additionally, experts in program and policy fields will play a significant role in strategies regarding incentive programs or other promotional efforts for the adoption of EVs. Field services will be required for construction and installation of many of these systems, including electricians that may be required to have specific certifications to meet federal requirements for components like charging stations. Finally, the workforce will need to include workers to fulfill any compliance or regulation protocols for implemented components. Discretionary grant programs established through the IIJA and the IRA dedicate merit review criteria to workforce development activities connected with the proposed scope of work. Local and state agencies should consider formalizing relationships with local and regional institutions of higher education, as well the secondary education system, to expand youth and registered apprenticeships in the construction trades to meet the merit scoring criteria and advance regional workforce development targets.

Review of Authority to Implement

A transportation program could extend incentives to a number of different entities. If an implementation grant is pursued for this measure, it is anticipated the eligible entities would be a state agency or a coalition of local governments and/or regional organizations. The program would be structured in a manner to ensure that the eligible entity or coalition would have the authority to implement one or more components of the measure directly and/or deliver incentives to individuals and entities that could implement components of this measure. Public-private partnerships could be an available mechanism to implement this measure as well. The State of Arkansas has appointed the Arkansas Council on Future Mobility that was charged with identifying barriers to the implementation of EVs (and advanced mobility), making policy and program recommendations, developing investment priorities, and identifying future tasks and goals for education, workforce training, and economic development (Department of Energy, 2023).

Strategic alignment with this council's recommendations and initiatives will ensure, as appropriate, state regulations and priorities do not hinder or prohibit implementation.

GHG and Co-Pollutant Emissions Reduction or Sequestration

There is substantial room to reduce overall emissions given that approximately 24% of NWA's regional greenhouse gas emissions come from the transportation sector. According to the Google Environmental Insights Explorer Tool, the City of Fayetteville (the region's most populous municipality) experienced approximately 758,000,000 vehicle-miles traveled annually (Google, 2020) in a city with 99,285 population (U.S. Census Bureau, 2022) in 2022, or an average of 7,635 miles per person per year. If only 1,000 of Fayetteville's residents, or about 1% of the total population, stopped driving gas-powered vehicles, it could impact approximately 7,635,000 vehicle-miles traveled annually. If extrapolated over the entire populations of Benton, Washington, and Madison Counties (combined population of 576,403 in 2022), at 1% conversion, this could relate to a reduction of 44,008,140 vehicle-miles traveled or approximately 17,600 metric tons of CO2 annually.

Specific to e-bike incentive programs, following the City of Denver's successful e-bike program (Alvarez, 2023) the NWA region could experience similar reductions. At \$4.7 million per year, such a program could result in over 4,700 e-bike rebates and a reduction of 2,040 metric tons of CO2 per year. If such a program were implemented over a five-year period to 2030, NWA could see a reduction of over 30,000 metric tons of CO2 by 2030.

Bike sharing programs have also been shown to reduce personal vehicle usage. Based on the Ride 4 Smilies bike share program in Fort Smith, 1,302 users took advantage of bikes (some of which were e-bikes) for 8,152 total miles since inception in May 2022, or a period of 20 months (Tableau Public, 2023). This program, which costs approximately \$140,000 per year, is focused on low-income residents and underserved communities. Based on the program survey, 36% of users indicated that bike trips replaced a personal vehicle trip (Tableau Public, 2023). It may therefore be expected that approximately 1,760 miles of personal vehicle trips are eliminated in this program per year. Because the NWA region has more mature bicycle infrastructure, if it is assumed that 50% of bike share users replace a personal vehicle trip, and assuming a ten-fold increase in number of bikes available at an annual cost of \$1.4 million, it could be assumed that approximately 24,500 vehicle miles traveled annual would be eliminated, resulting in annual savings of approximately nine metric tons of CO2 per year. If such a program were implemented

over a five-year period to 2030, NWA could see a reduction in over 45 metric tons of CO2 by 2030.

The adoption rate of battery electric vehicles (EVs) in the NWA area is currently at approximately 4% of all new vehicles purchased. As EV adoption increases, annual vehicle miles traveled with zero emission transportation will increase reducing the total miles traveled by combustion engine vehicles. With the EV consumer personal vehicle market constantly changing, it is difficult to say how much incentive beyond the existing federal incentive is sufficient to bring new EV adopters. However, if we assume 10% EV adoption in new car sales by 2025, approximately 52,810,043 vehicle miles traveled annually would be with zero emission vehicles, resulting in approximately 19,000 metric tons of CO2 reductions by 2025. If EV adoption grew to 35% in 2030 approximately 382,872,811 vehicle miles traveled annually would be with zero emission vehicles, resulting in approximately 138,000 metric tons of CO2 reductions by 2030. The regional approximation of GHG emissions is included in Appendix A.

LIRC Benefits

A transportation innovation program would be structured in a manner that prioritizes incentives for LIRC and rural populations. For instance, cash incentive programs can be tailored to allow greater rebates for qualified individuals based on income. As noted through the stakeholder and public engagement process as part of CPRG planning activities, not all populations value decarbonization efforts the same way. For example, some individuals may want to own and drive a personal EV while others would benefit more from greater public transportation, biking, and walking access. A LIRC analysis was conducted in accordance with EPA guidance and is included in Appendix B.

3. MEASURE #2: WASTE, RECYCLING, AND SUSTAINABLE MATERIALS SECTOR

The proposed measure for inclusion in the Arkansas PAP is as follows:

Develop and implement a waste minimization and management program that reduces carbon emissions by:

- Providing incentives for community composting programs.
- Supporting development of a biochar pyrolysis facility and/or gasification facility.

- Providing incentives for anaerobic digester facilities to be implemented/constructed to divert organic waste that is currently being landfilled and/or land applied into compost and other agricultural and environmentally beneficial products.
- Providing incentives or a voucher system to improve waste management for rural populations.
- Developing a regional Materials Recovery Facility (MRF) with end-market transparency.

Rationale for Measure

Since 1979, the Waste Management Eco Vista landfill located in Tontitown has been the only landfill serving the waste disposal needs of NWA. However, there has been significant growth in this region over the years, with NWA now ranking as the 15th fastest growing region in the United States (Sparkman, 2023). And as the 100th largest metro in the country (Northwest Arkansas Council, 2023), the waste management needs of NWA have increased considerably, and the existing landfill is approaching its capacity. In addition to household and commercial waste, waste from construction and demolition in the region will continue to increase as the region grows. Public and private entities are currently pursuing, or have expressed interest in pursuing, the development of waste minimization and management facilities that can simultaneously reduce carbon emissions in the region. This specific carbon reduction area is ripe for program development with regional and/or state implementation and leadership. Additional information from the public and stakeholder engagement is summarized in Appendix C.

Few federal funding programs exist to support the identified implementation measures. However, the EPA's Solid Waste Infrastructure for Recycling Infrastructure Grant program is a prospective funding opportunity to support the development or update of plans to advance post-consumer materials management, development, strengthen, and/or implement comprehensive data collection efforts, and support the state-led implementation of plans that advance post-consumer materials management.

Anticipated Workforce Needs

The waste, recycling, and sustainable materials industry requires a diverse range of skills and expertise to design, develop, and operate these facilities. Professionals with backgrounds in engineering, project management, environmental science, and with other technical expertise will be in high demand. Organizations that oversee program implementation will also have

procurement and oversight responsibilities. In addition, field services will be needed to construct and install these systems. Overall, implementation of this measure is anticipated to result in an increase in demand for workers, and associated need for workforce development, which should have a positive impact on the economy in NWA.

Review of Authority to Implement

A waste minimization and management innovation program could extend incentives to a number of different entities. If an implementation grant is pursued for this measure, it is anticipated the eligible entities would be a state agency or a coalition of local governments and/or regional organizations. This program would be structured in a manner to ensure that the eligible entity or coalition would have the authority to implement one or more components of this measure directly and/or deliver incentives to individuals and entities that could implement components of this measure. Voluntary use and public perception of innovative waste management programs could be a barrier to implementing this measure in certain instances and for certain projects.

GHG and Co-Pollutant Emissions Reduction or Sequestration

There is the potential for significant impact in reducing GHG emissions in the region through the implementation of a waste minimization and management program, the removal and sequestration of carbon into compost, and/or with carbon negative processes such as biochar pyrolysis. With significant amounts of waste produced from construction and demolition in this rapidly growing region, there will be an ample source of materials to convert into biochar for the foreseeable future. A significant reduction of methane emissions from the local landfill could be accomplished by diverting food waste and other organic material to composting programs and anaerobic digester facilities. Improving the capture of recyclable materials through a Materials Recovery Facility would also have an indirect impact on carbon emissions in the industrial sector by reducing the carbon footprint associated with the extraction, distribution, and manufacture of raw materials by replacing a portion of these with recycled materials.

Solid waste originating in Fayetteville alone generated more than 93,000 metric tons of CO2 in 2022 (City of Fayetteville, 2023). Recently in May 2023, Waste Management (WM) opened a renewable natural gas (RNG) facility at the Eco Vista Landfill in Tontitown. This landfill gas-to-energy facility utilizes the carbon emissions generated from the decomposition of organic material in the landfill, recovering and distributing approximately 750,000 metric million British thermal units (mmBtu) per year of this RNG, the equivalent of more than 5.1 million gallons of diesel, and

enough to serve the equivalent of 25,000 households annually or 650 heavy-duty vehicles (Gatling, 2023). With the need for regional alternatives to the Eco Vista Landfill, additional RNG facilities associated with landfills and wastewater treatment facilities in the region may provide an opportunity to reduce carbon emissions while simultaneously providing an alternative fuel source that can partially replace the use of fossil fuels. The regional approximation of GHG emissions is included in Appendix A.

LIRC Benefits

A waste minimization and management innovation program would be structured in a manner that prioritizes incentives for LIRC and rural populations. Improving access to waste collection services for rural communities and job creation in low-income communities are examples of how this program could benefit LIRC. This program would be structured in a manner that meets the desires and needs of the population served and would focus on providing equitable outcomes with its incentive programs. A LIRC analysis was conducted in accordance with EPA guidance and is included in Appendix B.

4. MEASURE #3: CARBON REMOVAL SECTOR

The proposed measure for inclusion in the Arkansas PAP is as follows:

Develop and implement a program(s) to improve or increase carbon sequestration on the landscape through nature-based solutions and natural infrastructure by:

- Planting native tree and plant species that provide optimal carbon sequestration benefits in publicly owned parks, trails, and rights-of-way and on privately owned lands.
- Restoring degraded prairies, forests, riparian buffers, streams, and wetlands in parks, trails, rights-of-ways and private lands.
- Identifying lands with high carbon sequestration value and create programs for the protection and restoration of these lands through fee-simple acquisition, conservation easements, or other means. Consider co-benefits.
- Developing conservation plans for new parks and recreation areas that include measures to improve or preserve areas with high carbon sequestration value.

 Incentivizing agricultural practices to reduce carbon emissions and create carbon capture.

Rationale for Measure

As the 15th fastest growing region in the United States (Sparkman, 2023), development in NWA is happening at an astonishing pace. Historically, the region was dominated by native prairies and forests. However, much of the original forest has been logged or cleared, and the native prairies have either been developed or converted to pastures. A program to improve or increase carbon sequestration through land conservation and acquisition could mitigate much the loss of carbon storage in the region due to this rapidly occurring development. Support is present in NWA for this type of program, made evident by the results of the public survey and stakeholder engagement. Additional information from the public and stakeholder engagement is summarized in Appendix C.

Plants with large amounts of woody biomass, such as trees, are ideal for aboveground carbon sequestration and storage (Nowak, 1993; Nowak and Crane, 2000 and 2002; McPherson et al., 2005). However, there is a limit to how much carbon upland forests can store, due to the limits to both the lifespan and sizes to which trees are able to grow (Zhu et. al., 2018; Forrester, 2020). Furthermore, due to the space constraints in urban settings, urban trees are better suited for climate adaptation measures that help city residents cope with climate change, such as urban heat islands and flooding, than for climate and pollution mitigation measures that aim to reduce carbon emissions. As a nature-based climate mitigation measure, carbon sequestration and storage of forests is more effective when implemented on large spatial areas where the trees can be maintained for a long period of time (Pataki et. al., 2021) than in space-constrained urban settings. Therefore, the protection of existing forests and other high carbon storing ecosystems is a more effective solution for a nature-based solutions approach to climate mitigation (Forrester, 2020).

The soils beneath upland prairies can sequester more carbon than what is found in both the aboveground biomass and belowground soils of upland forests combined. Soil carbon in prairie ecosystems appears to be related to plant biodiversity and species richness of these landscapes (Chen et. al., 2018; Yang et. al., 2019; Pastore et. al., 2021). Restoring prairie ecosystems offers an effective nature-based solution for addressing climate change.

Land conservation and acquisition could also provide co-benefits such as improving access to parks and open space for LIRC communities where such amenities are currently lacking. Additionally, preserved and restored lands could improve connectivity within the active transportation network in NWA, improving mobility choice for those who lack vehicular transportation. Where these efforts are implemented along riparian areas, co-benefits could also include improvements to stormwater management such as flood control, and a reduction in contaminants entering the Illinois River, Beaver Lake, and their tributaries.

Anticipated Workforce Needs

A carbon removal program would require a diverse range of skills and expertise to design, develop, and operate this program. Professionals with backgrounds in natural resources, land management, project management, environmental science, and other technical expertise would be in high demand. Organizations that oversee program implementation will also have procurement and oversight responsibilities. In addition, field services will be needed to implement this program. Overall, implementation of this measure is anticipated to result in an increase in demand for workers, and associated need for workforce development, which should have a positive impact on the economy in NWA.

Review of Authority to Implement

A land conservation and acquisition program could extend incentives to a number of different entities. If an implementation grant is pursued for this measure, it is anticipated the eligible entities would be a state agency or a coalition of local governments and/or regional organizations. This program would be structured in a manner to ensure that the eligible entity or coalition would have the authority to implement one or more components of this measure directly and/or deliver incentives to individuals and entities that could implement components of this measure. The availability of land for purchase or acquisition could be a barrier to implementing this measure in certain instances and for certain projects.

GHG and Co-Pollutant Emissions Reduction or Sequestration

A study published in 2017 in the Proceedings of the National Academy of Sciences estimated that nature-based solutions can account for up to 37% of the carbon sequestration need to keep average global temperatures from increasing 2°C by 2030, (IPBES 2019), and up to 20% of the carbon sequestration needed to keep average global temperatures from increasing 2°C by 2050 (Griscom et. Al., 2017). If we assume that 20% of the carbon emissions of the region could be

Project No. 023-04937

December 2023

offset by carbon removal through conservation and restoration efforts, a land acquisition and conservation program could be combined with other carbon emission reduction strategies to result in an overall reduction of regional GHG emissions. Land acquisition and conservation programs can also be combined with mobility strategies to decrease vehicle miles traveled by incorporating lands utilized for carbon removal into regional active transportation networks. The regional approximation of GHG emissions is included in Appendix A.

During restoration activities, priority would also be given to using plant material that provides optimal carbon sequestration and storage. For trees, this includes native species with more than one of the following characteristics: 1. species that are naturally long-lived so that carbon will be stored for a longer period of time, 2. species that produce large quantities of woody biomass so that more carbon will be stored than would be in species which produce less woody biomass, 3. species with a fast growth-rate so that more carbon can be sequestered in a shorter amount of time than would be in slower-growing species, and 4. species with large crowns and/or large leaf sizes so that photosynthetic activity and removal of carbon from the atmosphere would be optimized. For herbaceous species used during restoration activities priority would be given to species with both of the following characteristics: 1. Perennial species that are naturally long-lived so that carbon will be stored for a longer period of time than in short-lived species, and 2. species that have deep fibrous root systems so that more a greater amount of carbon can be sequestered into the soil due to having higher root biomass than species without fibrous root systems, and so that carbon can be sequestered deeper into the soil than species with shorter root systems.

LIRC Benefits

A land conservation and acquisition program would be structured in a manner that prioritizes incentives for LIRC and rural populations. With the majority of LIRC census tracts located in rural parts of NWA where opportunities for carbon removal from conservation efforts are more abundant, co-benefits of a land conservation and acquisition program could include improving access for LIRC to parks and open space where such amenities are currently lacking. Lands acquired for conservation or restoration could improve connectivity for the regional active transportation network and provide access to this network for residents of LIRC, as well as access to parks or opens space for those who lack vehicular transportation. Co-benefits of implementing land conservation and acquisitions along riparian areas could include improvements to stormwater management and flood reduction for LIRC and rural populations living downstream of these improvements. This program would be structured in a manner that meets the desires and

Project No. 023-04937

needs of the population served and would focus on providing equitable outcomes with its incentive programs. A LIRC analysis was conducted in accordance with EPA guidance and is included in Appendix B.

5. MEASURE #4: BUILDINGS SECTOR

The proposed measure for inclusion in the Arkansas PAP is as follows:

Develop a residential/commercial energy efficiency and innovation program by:

- Establishing an incentive program for implementation of end-use energy efficiency measures and certified energy-efficient appliances, heating and cooling equipment, and lighting.
- Providing incentives for adoption and implementation of up-to-date building energy codes.
- Developing voluntary programs and policies that promote low and zero-emission options and vehicle charging, with a focus on buildings in rural and LIRC areas; multi-family residential buildings; and commercial buildings.

Rationale for Measure

Approximately 13% of the greenhouse gas emissions in NWA come from the commercial and residential building sector (which exclude emissions from electricity generation). These emissions are primarily generated from natural gas heating. Energy efficiency measures could include replacing old appliances with newer, higher efficiency appliances; installing higher efficiency lighting; replacing windows and sealing to reduce or eliminate leaks; and improving insulation. There are existing energy efficiency programs, for example those provided by Black Hills Energy, that could be expanded upon or extended further, with CPRG implementation grant funding. Such programs reduce energy use, thereby reducing emissions and cost. Public survey data for NWA indicated an interest in and support for energy efficiency. Additional information from the public and stakeholder engagement activities is summarized in Appendix C. Updating building energy codes could help to drive the effectiveness of an energy efficiency program.

At times, electrification of heating may be desired and cost-effective for residential and commercial buildings, especially if paired with an incentive program. Further, developing programs and policies that promote EV charging infrastructure in residential and commercial

buildings will help support a faster transition to EVs for those who desire access to such infrastructure.

The IIJA established multiple programs, including the Cost-effective Codes Implementation for Efficiency and Resilience grant program, the Energy Efficiency and Conservation Block Grant Program (EECBGP), and the Building Resilient Infrastructure Communities (BRIC) grant program, to advance building code updates and other building efficiency policies within a particular region, state, or local jurisdiction. Through the IRA, the \$1 billion Assistance for Latest and Zero Building Energy Code Adoption program was created to adopt codes for residential buildings that meet or exceed the 2021 International Energy Conservation Code (IECC) and/or adopt a building energy code for commercial buildings that meet or exceed ANSI/ASHRAE/IES standards. To support the LIRC households, the Department of Energy administers the Weatherization Assistance Program (WAP) and various home energy rebate programs to assist with energy efficient home retrofits. To advance energy efficiency building code updates, the region should look to develop a robust partnership with the state and community-based organizations to apply for future funding rounds.

Anticipated Workforce Needs

The building energy efficiency industry requires a diverse range of skills and expertise to assess, design, develop, construct, and operate energy efficiency buildings. Professionals with backgrounds in engineering, building design and construction, project management, HVAC, and technical expertise are in high demand. Organizations that oversee program implementation will also procurement oversight responsibilities. addition, qualified have and construction/renovation professionals and technicians will be needed to make these changes. Overall, implementation of this measure is anticipated to result in an increased demand for workers, and associated need for workforce development and training, which should have a positive impact on the economy in NWA. The state should evaluate existing career and technical college building trade programs (e.g., HVAC, plumbing, electrical, construction technology) for coursework and training on energy efficient construction methods and materials. These institutions should be encouraged to adopt industry-recognized certificates or credentials in energy efficient technologies and methods.

Review of Authority to Implement

A building efficiency energy innovation program could extend incentives to a number of different entities. If an implementation grant is pursued for this measure, it is anticipated the eligible entities would be a state agency or a coalition of local governments and/or regional organizations. This program would be structured in a manner to ensure that the eligible entity or coalition would have the authority to implement one or more components of this measure directly and/or deliver incentives to individuals and entities that could implement components of this measure. Public-private partnerships could be an available mechanism to implement this measure as well, including with Black Hills Energy, who already has an established energy efficiency program (Black Hills Energy, 2023).

GHG and Co-Pollutant Emissions Reduction or Sequestration

As noted previously, approximately 13% of the greenhouse gas emissions in NWA come from the commercial and residential building sector. These emissions are primarily generated from natural gas heating. If 20% of current building emissions could be reduced by energy efficiency measures, and another 20% could be reduced by electrification, the impact could be an overall reduction of regional GHG emissions of 5% (International Energy Agency, 2023). The GHG emissions reduction is largely dependent upon the amount of funding that is available for implementation of the components contained within this measure.

In addition to GHG reductions, other co-pollutant emission reductions would be realized for criteria and hazardous air pollutants, including a resultant positive impact from reduced ozone and particulate matter less than or equal to 2.5 microns in diameter (PM2.5) emissions, and the associated health impacts of those emissions. The regional approximation of GHG emissions is included in Appendix A.

LIRC Benefits

A building energy innovation program would be structured in a manner that prioritizes incentives for LIRC and rural populations. Public survey data for NWA indicated an interest in and support for building energy efficiency measures. Energy efficiency measures not only reduce GHG emissions, but they also have a positive impact on LIRC communities on a fixed and/or limited income. Further, such measures can help people feel safer and more comfortable in their housing and may result in positive health impacts. This program would be structured in a manner that meets the desires and needs of the population served and would focus on providing equitable

Project No. 023-04937

outcomes with its incentive programs. A LIRC analysis was conducted in accordance with EPA guidance and is included in Appendix B.

6. MEASURE #5: ENERGY SECTOR

The proposed measure for inclusion in the Arkansas PAP is as follows:

Develop and implement a regional/statewide renewable energy innovation program by:

- Installing renewable energy and energy storage systems on municipal/government facilities.
- Developing distributed and community-scale renewable energy generation and storage, including in LIRC and rural communities.
- Developing and implementing programs that support smart-grid and/or behind-themeter technologies.

Rationale for Measure

Approximately 35% of the greenhouse gas emissions in NWA come from the energy sector. While decarbonation at all local utilities may not be feasible through the CRPG implementation grant program, there are public and private entities pursuing, or that are interested in pursuing, the installation of renewable energy and energy storage systems. This includes interest from the public, including in rural and LIRC communities. During stakeholder engagement for the CPRG planning process, a number of local governments, regional organizations, and the University of Arkansas described ongoing, planned, or potential activities that could gain a critical path forward with grant funding, such as CPRG. Additional information from the public and stakeholder engagement activities is summarized in Appendix C. Utility portfolios in NWA consist primarily of fossil fuels and as such there is an opportunity for government entities and public-private partnerships to drive decarbonization efforts in the energy sector.

Both the Infrastructure Investment and Jobs Act and the Inflation Reduction Act provide substantial funding for green energy project deployment. Programs such as the EPA's Solar for All and the Department of Energy's Grid Innovation Program provide grant support for developing and advancing clean energy generation and storage projects on both public facilities as well as homes in LIRC communities. Further, the Inflation Reduction Act's direct pay provisions provide government entities with the ability to benefit from some clean energy tax credits. Government

entities that elect to utilize the direct pay provision can treat the credit as a payment of tax with any overpayment resulting in a refund. Grant programs, coupled with the Inflation Reduction Act's direct pay provisions, allow green and renewable energy projects more feasibility without pursuing traditional debt financing mechanisms.

Anticipated Workforce Needs

The renewable energy industry requires a diverse range of skills and expertise to design, develop, and operate these clean energy systems. Professionals with backgrounds in engineering, project management, environmental science, and technical expertise are in high demand. Organizations that oversee program implementation will also have procurement and oversight responsibilities. In addition, field services will be needed to construct and install, operate, and maintain these systems.

Overall, implementation of this measure is anticipated to result in an increased demand for workers, and associated need for workforce development and training, which should have a positive impact on the economy in NWA. There are 54 programs across the IIJA and IRA with provisions for green workforce development that include recruiting, training, and hiring workers. Further, the Inflation Reduction Act includes tax credits and other rebate programs to support energy-related workforce development activities. Through the Inflation Reduction Act's direct pay provision, the Department of the Treasury can provide tiered tax credits to public entities that include workforce development activities in their renewable energy projects such as registered apprenticeships and meeting prevailing wage requirements. Additional federal funding proposals should consider partnering with local and regional institutions of higher education to advance on-the-job-training activities, such as registered apprenticeship, to take advantage of these tiered tax credits and advance both clean energy goals and workforce training targets.

Review of Authority to Implement

An energy innovation program could extend incentives to a number of different entities. If an implementation grant is pursued for this measure, it is anticipated the eligible entities would be a state agency or a coalition of local governments and/or regional organizations. This program would be structured in a manner to ensure that the eligible entity or coalition would have the authority to implement one or more components of this measure directly and/or deliver incentives to individuals and entities that could implement components of this measure. Public-private partnerships could be an available mechanism to implement this measure as well. The State of

Arkansas has regulations that impact generation, distribution and net metering that would need to be evaluated and that could be a barrier to implementing this measure in certain instances and for certain projects.

GHG and Co-Pollutant Emissions Reduction or Sequestration

As noted previously, utility portfolios in NWA consist largely of fossil fuels. As such, given that approximately 35% of the regional inventory is from the energy sector, there is the potential for implementation of a regional energy innovation program to have a significant impact in reducing GHG emissions. Distributed power generation, while somewhat limited by State regulation, could significantly reduce the region's GHG emissions. As an example, Google's Environmental Insights tool estimates that Fayetteville's buildings consume 943,000 tons of carbon dioxide equivalent (tCO2e) per year, Fayetteville's rooftop solar potential is 490,000 tCO2e per year (Google, 2020). While it may not be feasible or cost-effective to cover all rooftops with solar, such an analysis demonstrates the large potential upside with the comprehensive implementation of a program such as the one envisioned by this measure.

If 33% of current energy use could be replaced by zero carbon energy sources, the impact would be an overall reduction of regional GHG emissions of 10%. The GHG emissions reduction is largely dependent upon the amount of funding that is available for implementation of the components contained within this measure. As an example of the potential, the City of Fayetteville was able to increase clean energy usage from 16% to 72% by the installation of solar power arrays near its two wastewater treatment facilities. In addition to GHG reductions, other copollutant emission reductions would be realized for criteria and hazardous air pollutants, including a resultant positive impact from reduced ozone and PM2.5 emissions, and the associated health impacts of those emissions. The regional approximation of GHG emissions is included in Appendix A.

LIRC Benefits

An energy innovation program would be structured in a manner that prioritizes incentives for LIRC and rural populations. As noted through the stakeholder and public engagement process as part of CPRG planning activities, not all populations value decarbonization efforts the same way. For example, people in multi-family housing may evaluate the pros and cons of renewable installation differently for their building than someone in a rural community. But both population sub-groups would likely appreciate such a project if lower cost, low or nor carbon energy can be provided in

a reliable manner. This program would be structured in a manner that meets the desires and needs of the population served and would focus on providing equitable outcomes with its incentive programs. Generally, a reduction in GHG emissions from the energy sector can result in a reduction in local co-pollutant emissions, thereby having a positive (or reduced negative) impact on health outcomes, with a particular benefit to LIRC communities who typically suffer the most in the localized area. If localized renewable power generation can result in lower costs for customers, this typically has a positive impact in LIRC populations on fixed incomes. A LIRC analysis was conducted in accordance with EPA guidance and is included in Appendix B.

REFERENCES

- Alvarez, A. (2023). "Denver's e-bike rebate program a savvy investment, new study shows". Axios Denver. https://www.axios.com/local/denver/2023/03/07/denver-ebike-rebate-curbs-emissions-cost-effective
- Black Hills Energy. (2023). Website: "Programs, Services & Resources for Homeowners". https://energy-readyarkansas.com/programs-services-resources-homeowners.htmlChen, S., Wang, W., Xu, W., Wang, Y., Wan, H., Chen, D., Tang, Z., Tang, X., Zhou, G., Xie, Z., Zhou, D., Shangguan, Z., Huang, J., Hec, J., Wang, Y., Sheng, J., Tang, L., Li, X., Dong, M., Wu, Y., Wang, Q., Wang, Z., Wu, J., Chapin III, F.S., and Bai, Y. (2018). Plant diversity enhances productivity and soil carbon storage. Proceedings of the National Academy of Sciences. Vol. 115, No. 16, pp. 4027–4032.
- City of Fayetteville. (2023). City of Fayetteville Local Government Operations Greenhouse Gas Inventory. Excel spreadsheet shared through personal communication on October 18, 2023.
- Forrester, N. (Ed.) (2020). The potentials and limitations of tree plantings as a climate solution. Climate Feedback. Website: https://climatefeedback.org/the-potentials-and-limitations-of-tree-plantings-as-a-climate-solution/
- Gatling, P. (2023). "Waste Management launches \$35 million RNG facility in Springdale". Talk Business & Politics. https://talkbusiness.net/2023/07/waste-management-launches-35-million-rng-facility-in-springdale/

- Google. (2020). Website: "Environmental Insights Explorer." https://insights.sustainability.google/.
- Griscom, B.W., Adams, J., Ellis, P.W., Houghton, R.A., Lomax, G., Miteva, D.A., Schlesinger, W.H., Shoch, D., Siikamäki, J.V., Smith, P., Woodbury, P., Zganjar, C., Blackman, A., Campari, J., Conant, R.T., Delgado, C., Elias, P., Gopalakrishna, T., Hamsik, M.R., Herrero, M., Kiesecker, J., Landis, E., Laestadius, L., Leavitt, S.M., Minnemeyer, S., Polasky, S., Potapov, P., Putz, F.E., Sanderman, J., Silvius, M., Wollenberg, E., and Fargione, J. (2017). Natural Climate Solutions. Proceedings of the National Academy of Sciences. Vol. 114, No. 44, pp. 11645–11650
- Jenn, A., Springel, K., Gopal, A. R.. (2018). Effectiveness of electric vehicle incentives in the United States. *Energy Policy*. Vol. 119, August 2018, pp. 349-356
- Intergovernmental Science-Policy Platform on Biodiversity and Ecosystem Services (IPBES). (2019). Summary for policymakers of the global assessment report on biodiversity and ecosystem services of the Intergovernmental Science-Policy Platform on Biodiversity and Ecosystem Services. Díaz, S., Settele, J., Brondízio, E. S., Ngo, H. T., Guèze, M., Agard, J., Arneth, A., Balvanera, P., Brauman, K. A., Butchart, S. H. M., Chan, K. M. A., Garibaldi, L. A., Ichii, K., Liu, J., Subramanian, S. M., Midgley, G. F., Miloslavich, P., Molnár, Z., Obura, D., Pfaff, A., Polasky, S., Purvis, A., Razzaque, J., Reyers, B., Chowdhury, R., Shin, Y. J., Visseren-Hamakers, I. J., Willis, K. J., and Zayas, C. N. (eds.). IPBES secretariat, Bonn, Germany. 56 pages.
- International Energy Agency. (2023). Website: "Emissions Savings". https://www.iea.org/reports/multiple-benefits-of-energy-efficiency/emissions-savings
- International Panel of Climate Change (IPCC). (2022). "Climate Change 2022: Mitigation of Climate Change. Contribution of Working Group III to the Sixth Assessment Report of the Intergovernmental Panel on Climate Change" P.R. Shukla, J. Skea, R. Slade, A. Al Khourdajie, R. van Diemen, D. McCollum, M. Pathak, S. Some, P. Vyas, R. Fradera, M. Belkacemi, A. Hasija, G. Lisboa, S. Luz, J. Malley, (eds.). Cambridge University Press, Cambridge, UK and New York, NY, USA. doi: 10.1017/9781009157926
- McPherson, E. G., Simpson, J. R., Peper, P. F., Maco, S. E., and Xiao, Q. (2005). Municipal forest benefits and costs in five U.S. cities. *Journal of Forestry*. 104, 411–416.

- Northwest Arkansas Council. (2023). Website: "Northwest Arkansas Now Nation's 100th Largest Metro, Census Estimates". https://nwacouncil.org/2023/05/23/northwest-arkansas-now-nations-100th-largest-metro-census-estimates/
- Nowak, D. J. (1993). Atmospheric carbon reduction by urban trees. *Journal of Environmental Management*. 37, 207–217.
- Nowak, D., and Crane, D. E. (2000). "The urban forest effects (UFORE) model: quantifying urban forest structure and functions," in Integrated Tools for Natural Resources Inventories in the 21st Century, General Technical Report NC-212, eds M. Hansen and T. Burk (St. Paul, MN: U.S. Dept. of Agriculture), 714–720.
- Nowak, D. J., and Crane, D. E. (2002). Carbon storage and sequestration by urban trees in the USA. *Environmental Pollution*. 116, 381–389.
- Pastore, M.A., Hobbie, S.E., and Reich, P.B. (2021). Sensitivity of grassland carbon pools to plant diversity, elevated CO2, and soil nitrogen addition over 19 years. Proceedings of the National Academy of Sciences. Vol. 118, No. 17 e2016965118
- Sparkman, W. (2023). Website: "Northwest Arkansas' stunning yet sometimes painful reinvention" Axios Northwest Arkansas. https://www.axios.com/2023/09/12/nwanorthwest-arkansas-population-growth-moving-austin
- Tableau Public. (2023). Website: Ride 4 Smilies Dashboard. https://public.tableau.com/app/profile/adedolapo.ogungbire/viz/Ride4Smilies/Ride4SmiliesD ashboard
- U.S. Energy Information Administration (EIA). (2022). "Energy Explained." https://www.eia.gov/energyexplained/index.php.
- U.S. Environmental Protection Agency (EPA). (2020). "Greenhouse Gas Inventory Data Explorer." https://cfpub.epa.gov/ghgdata/inventoryexplorer/.
- U.S. Environmental Protection Agency (EPA). (2020). "National Emissions Inventory (NEI) Data Retrieval Tool." https://awsedap.epa.gov/public/single/?appid=20230c40-026d-494e-903f-3f112761a208&sheet=5d3fdda7-14bc-4284-a9bb-cfd856b9348d&opt=ctxmenu,currsel.
- U.S. Department of Energy (DOE). (2023). Website: "Alternative Fuels Data Center: Electricity Laws and Incentives in Arkansas". https://afdc.energy.gov/fuels/laws/ELEC?state=AR

Project No. 023-04937

December 2023

- U.S. Census Bureau. (2022). Website: "QuickFacts: Fayetteville city, Arkansas". https://www.census.gov/quickfacts/fact/table/fayettevillecityarkansas/PST045222
- Yang, Y., Tilman, D., Furey G., and Lehman, C. (2019) Soil carbon sequestration accelerated by restoration of grassland biodiversity. *Nature Communications*. Vol. 10, Article 718
- Zhu, K., Zhang, J., Niu, S., Chu, C., and Luo, Y. (2018). Limits to growth of forest biomass carbon sink under climate change. *Nature Communications*. Vol. 9, Article 2709.

APPENDIX A GREENHOUSE GAS APPROXIMATION SUMMARY



GHG Approximation Summary for Northwest Arkansas (NWA) November 2023

Overview

Greenhouse gas (GHG) emissions include carbon dioxide (CO_2), nitrous oxide (NO_2) and methane. GHG emissions data is often collected and reported at various administrative levels, including national, regional, and sometimes state or local levels. The region of Northwest Arkansas (NWA) includes Benton, Madison, and Washington Counties. Transparent communication is essential for building trust in the accuracy of the NWA regional GHG emission estimates. It is understood that there are inevitable uncertainties with the estimation process, but it is also recognized that these NWA approximations have been reinforced and compared with data from multiple reliable sources.

This summary describes the results of an analysis of the data pulled from the U.S. Environmental Protection Agency's (EPA) National Emissions Inventory (NEI). With that, approximations were based on the comparisons of Arkansas statewide data from the EPA's Greenhouse Gas Inventory Data Explorer, in addition to city-level data from Google's Environmental Insights Explorer (EIE) and directly from the City of Fayetteville.

Data Sources and Methodology

EPA Greenhouse Gas Inventory (state-level data)

The EPA is also subject to produce the United States' official Greenhouse Gas Inventory, which is a comprehensive report detailing the country's emissions of GHGs. This inventory can be broken down into statewide reports, which was done for the state of Arkansas. This inventory is an essential tool for understanding the sources and trends of GHG emissions in the United States. The inventory includes emissions from various sectors, such as the electric power industry, transportation, industrial processes (industry), agriculture, commercial, and residential. This 2020 state-level data was used to compare and approximate regional emissions.

The electric power industry includes fossil fuel combustion, incineration of waste, and other electricity generation categories. Transportation includes fossil fuel combustion and the use of fluorinated gases. Industry includes fossil fuel combustion, natural gas and petroleum systems, chemical industry, mineral industry, metal industry, coal mining, production and use of fluorinated gases, and other industrial categories. Agriculture includes crop cultivation, livestock, and fuel combustion. Commercial includes fossil fuel combustion, landfill and waste services, and the use of fluorinated gases. Residential includes fossil fuel combustion and the use of fluorinated gases.

EPA NEI (county-level transportation data)

The NEI is a comprehensive database maintained by the EPA that can be extracted down to the county-level. The NEI compiles information on the emissions of air pollutants from various sources, including



industrial facilities, power plants, transportation, and other activities contributing to air pollution. The data is collected from a variety of sources, including emissions inventories submitted by industries, fuel usage data, and other relevant information. The NEI provides data on the types and amounts of pollutants released into the air and serves as a critical tool for air quality management and regulatory decision-making. For the basis of this analysis, 2020 county-level transportation data was used to approximate regional emissions. Figure 1 gives a comparison of the transportation GHG emissions data collected through NEI versus the estimated overall GHG emissions per person in NWA.

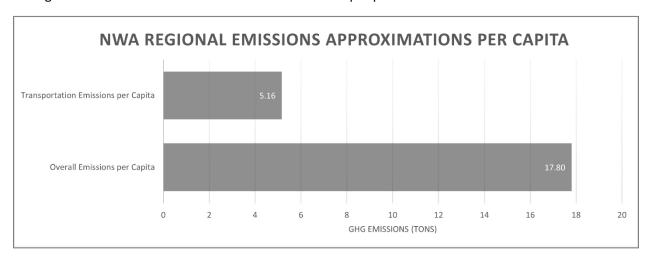


Figure 1. NWA Regional emissions approximations per capita.

Google EIE (city-level data)

Google's Environmental Insights Explorer (EIE) is a tool that provides data and insights related to GHG emissions. EIE allows users to effectively measure, visualize, and explore city-level emissions sources and data. This tool provided useful data on the city of Fayetteville, which is the largest city within the NWA region located in Washington County. It should be noted that agricultural emissions data was not included in this inventory given the city's urban landscape. This 2020 city-level data was used to compare and approximate regional emissions.

City of Fayetteville

Additionally, the City of Fayetteville provided valuable emissions inventory data for the years 2010 through 2022 that was used to compare and approximate regional emissions. It should be noted that agricultural emissions data was not included in this inventory given the city's urban landscape.

Results

GHG emission approximations were made based on NEI transportation data for the NWA region consisting of Benton, Madison, and Washington Counties. Assumptions were then made to approximate for the remaining sectors based on state-level emissions data from the EPA's Greenhouse Gas Inventory database and city-level emissions data from Google's EIE and the City of Fayetteville.



Approximately 9,731,972 tons of GHG emissions were estimated for NWA. This approximated amount was broken up into sectors including the electric power industry, transportation, agriculture, industry, commercial, and residential. For a visual breakdown including tons of GHG emissions and percentages per sector, see Figure 2.

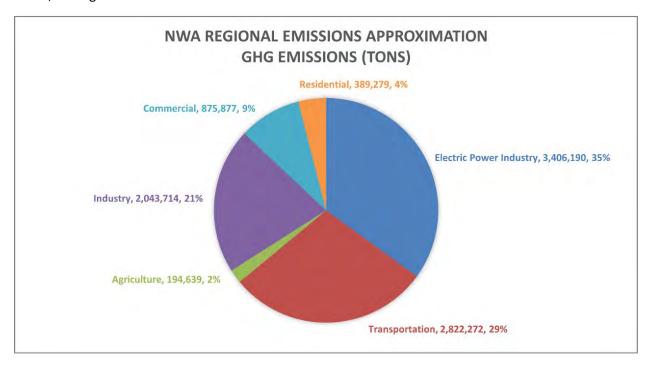


Figure 2. Northwest Arkansas Regional GHG Emissions Approximation

The *agricultural sector* accounts for approximately two percent or 194,639 tons of GHG emissions. Agricultural emissions are accumulated from livestock, agricultural soils, and crop production. Approximately 90 percent of NWA is rural and 10 percent is urban. In comparison, about 99 percent of Arkansas is rural and one percent is urban. Since the NWA agriculture emissions data was estimated based on state-level data, this needed to be adjusted. NWA has a larger urban landscape compared to the state of Arkansas, so emissions from the agricultural sector needed to reflect that. Assumptions were made that the agriculture sector emissions should be reduced by 90%, from 21 to two percent. The remaining percentage points were re-allocated to the other sectors.

The *electric power industry sector* accounts for approximately 35 percent or 3,406,190 tons of the region's GHG emissions. This includes emissions from electricity production used by other end use sectors. In 2021, 60 percent of the country's electricity came from burning fossil fuels, mostly coal and natural gas (EIA 2022). This sector was slightly adjusted based on assumptions made for the agricultural sector.

The transportation sector accounts for approximately 29 percent or 2,822,272 tons of the region's GHG emissions. GHG emissions from this sector are mainly derived from burning fossil fuels for cars, trucks, and trains. More than 94 percent of the fuel used for transportation is petroleum based, which includes



primarily gasoline and diesel (IPCC 2022). This sector was slightly adjusted based on assumptions made for the agricultural sector.

The *industry sector* accounts for approximately 21 percent or 2,043,714 tons of the region's GHG emissions. Emissions from industry primarily come from burning fossil fuels for energy, as well as GHG emissions from certain chemical reactions necessary to produce goods from raw materials. This sector was slightly adjusted based on assumptions made for the agricultural sector.

The *commercial sector* accounts for approximately 9 percent or 875,877 tons of the region's GHG emissions, while the *residential sector* accounts for approximately 4 percent or 389,279 tons of the region's GHG emissions. Emissions from the commercial and residential sector include fossil fuels burned for heat, the use of gases for refrigeration and cooling in buildings, and non-building specific emissions such as the handling of waste. These sectors were also slightly adjusted based on assumptions made for the agricultural sector.

References

Google. 2020. "Environmental Insights Explorer." https://insights.sustainability.google/.

- International Panel of Climate Change (IPCC). 2022. "Climate Change 2022: Mitigation of Climate Change. Contribution of Working Group III to the Sixth Assessment Report of the Intergovernmental Panel on Climate Change" P.R. Shukla, J. Skea, R. Slade, A. Al Khourdajie, R. van Diemen, D. McCollum, M. Pathak, S. Some, P. Vyas, R. Fradera, M. Belkacemi, A. Hasija, G. Lisboa, S. Luz, J. Malley, (eds.). Cambridge University Press, Cambridge, UK and New York, NY, USA. doi: 10.1017/9781009157926
- U.S. Energy Information Administration (EIA). 2022. "Energy Explained." https://www.eia.gov/energyexplained/index.php.
- U.S. Environmental Protection Agency (EPA). 2020. "Greenhouse Gas Inventory Data Explorer." https://cfpub.epa.gov/ghgdata/inventoryexplorer/.
- U.S. Environmental Protection Agency (EPA). 2020. "National Emissions Inventory (NEI) Data Retrieval Tool." https://awsedap.epa.gov/public/single/?appid=20230c40-026d-494e-903f-3f112761a208&sheet=5d3fdda7-14bc-4284-a9bb-cfd856b9348d&opt=ctxmenu,currsel.

APPENDIX B LIDAC/LIRC SUMMARY



Low Income/Disadvantaged Communities (LIDAC) Summary for Northwest Arkansas (NWA) October 2023

Northwest Arkansas (NWA) encompasses a broad spectrum of communities, varying in socioeconomic backgrounds, including urban, suburban, and rural areas. Within NWA, low-income and disadvantaged communities (LIDAC) have been identified at the census tract level using the U.S. Environmental Protection Agency's (EPA) Climate & Economic Justice Screening Tool (CEJST). This summary describes the results of an analysis of the data contained on the CEJST and serves the purpose of pinpointing communities categorized as LIDAC as part of the planning initiative for the EPA's Climate Pollution Reduction Grant (CPRG) program. This program involves a three-county climate action planning process, and the EPA recognizes these communities as low-income and disadvantaged.

The CEJST is a geospatial mapping tool created with the specific goal of identifying marginalized and overburdened communities that suffer from pollution and lack of investment. The CEJST helps policymakers, researchers, and organizations pinpoint areas where vulnerable populations face disproportionate environmental and economic burdens. It is often used in the context of environmental justice and initiatives aimed at addressing disparities in environmental quality and access to resources, such as the Justice40 Initiative. Census tracts were identified through the CEJST as either disadvantaged, partially disadvantaged, or not disadvantaged. Furthermore, any census tract identified as disadvantaged by the CEJST is defined as a LIDAC.

The CEJST typically considers a variety of burden categories when assessing whether a community is disadvantaged. Within each burden category, different indicators are used as data points or measurements to assess the environmental and social conditions in a community. Communities in a census tract are considered to be disadvantaged when they are at or above the 90th percentile for one or more of these burden indicators, while also being at or above the threshold for the socioeconomic burden associated with each burden category. Combined, these burden and socioeconomic thresholds help identify communities that face a disproportionate burden of environmental pollution and economic challenges.

Associated socioeconomic thresholds used in CEJST include:

- 1. **Low Income:** People in household where income is less than or equal to twice the federal poverty level and does not include students enrolled in higher education.
 - Associated with all of the above Burden Categories below, except Workforce Development.
- 2. <u>High School Education</u>: Percent of people above the age of 25 whose high school education is less than a high school diploma.
 - Associated with Workforce Development only.



Burden Categories used in CEJST include:

- 1. <u>Climate Change:</u> This category assesses the impact of climate change-related factors, such as extreme weather events, rising temperatures, and sea-level rise, on communities. It helps identify areas vulnerable to climate change effects.
 - Burden indicators: Expected agriculture lost rate, Expected building loss rate, Expected population loss rate, Projected flood risk, and Projected wildfire risk.

Associated socioeconomic threshold: at or above the 65th percentile for low income.

- 2. **Energy:** The energy category considers factors related to energy production, distribution, and consumption in a community. This can include the presence of power plants, energy infrastructure, and energy efficiency measures.
 - Burden indicators: Energy cost and PM2.5 in the air.

Associated socioeconomic threshold: at or above the 65th percentile for low income.

- 3. <u>Health</u>: Health categories evaluate the health status of a community, including rates of illnesses and diseases, particularly those linked to environmental pollution and hazards.
 - Burden indicators: Asthma, Diabetes, Heart disease, and Low Life Expectancy.

Associated socioeconomic threshold: at or above the 65th percentile for low income.

- Housing: This category looks at housing conditions within a community, including factors like housing quality, affordability, and overcrowding. Poor housing conditions can affect residents' well-being.
 - Burden indicators: Housing cost, Lack of green space, Lack of indoor plumbing, and Lead paint.

Associated socioeconomic threshold: at or above the 65th percentile for low income.

- Legacy Pollution: Legacy pollution refers to the historical contamination of land and water resources from past industrial or hazardous waste activities. This category assesses the presence of such legacy pollution and its impact on communities.
 - Burden indicators: Abandoned mine land, Formerly Used Defense Sites, Proximity to hazardous waste facilities, Proximity to Risk Management Plan facilities, and Proximity to Superfund sites.

Associated socioeconomic threshold: at or above the 65th percentile for low income.

- 6. <u>Transportation</u>: Transportation categories consider factors related to transportation infrastructure, such as proximity to highways, public transportation options, and traffic-related pollution. They also assess transportation equity and access.
 - Burden indicators: Diesel particulate matter exposure, Transportation barriers, and Traffic proximity and volume.



Associated socioeconomic threshold: at or above the 65th percentile for low income.

- 7. <u>Water and Wastewater</u>: This category assesses the quality and availability of water resources, as well as wastewater treatment infrastructure. Access to clean and safe drinking water is a critical component of environmental justice.
 - Burden indicators: Underground storage tanks and releases and Wastewater discharge.

Associated socioeconomic threshold: at or above the 65th percentile for low income.

- 8. <u>Workforce Development</u>: Workforce development categories consider employment opportunities, job training programs, and economic development initiatives in a community. Access to meaningful employment can significantly impact residents' well-being.
 - Burden indicators: Linguistic isolation, Low median income, Poverty, and Unemployment.

Associated socioeconomic threshold: at or above the 65th percentile for low income, and more than 10% of people ages 25 years or older whose high school education is less than a high school diploma.

Additionally, the EPA's EJScreen Tool was also utilized to further gather data and information pertaining to the assessment of LIDAC communities. EJScreen is an online mapping and screening tool developed by the EPA. It stands for "Environmental Justice Screening and Mapping Tool." EJScreen is designed to help identify areas in the United States that may be disproportionately burdened by environmental pollution and other stressors, especially in terms of environmental justice concerns.

LIDAC Summary: NWA

The CEJST relies on American Community Survey data from 2015-2019. According to this dataset, NWA has a population of about 514,259 people across three counties, which includes:

- Benton County with a population of 265,759;
- Washington County with a population of 232,289; and
- Madison County with a population of 16,211.

Overall, 37% of the population in NWA live in a LIDAC. By county, the percentage of the population living in a LIDAC are as follows:

- 32% in Benton County;
- 76% in Madison County; and
- 39% in Washington County.

Throughout NWA, a total of 33 census tracts are identified as meeting the criteria for being a LIDAC (see Figure 1 below). Within these tracts, there are a couple of trends that were identified during the data analysis. First, of the LIDAC tracts in Madison County, each one meets or exceeds the threshold of four or more burden indicators, while in Washington County only 13% of the LIDAC communities meet or exceed the threshold for four or more burden indicators. However, in Washington County, 54% of the LIDAC communities meet or exceed the threshold of two or three burden indicators.



In total, eighteen of the LIDAC tracts identified in NWA meet or exceed the thresholds for two or more burden indicators. Of these eighteen tracts, five meet or exceed the threshold for four or more of the following burden indicators: Projected Wildfire Risk, Energy Cost, Heart Disease, Lack of Indoor Plumbing, Proximity to Risk Management Plan Facilities, Transportation Barriers, and Linguistic Isolation.



Figure 1. Map of the LIDAC communities within Northwest Arkansas (NWA) inclusive of Benton, Washington, and Madison and Counties.

APPENDIX C STAKEHOLDER AND PUBLIC ENGAGEMENT SUMMARY

INTRODUCTION

Stakeholder and public engagement are critical to public processes, and this project is no exception. As a requirement of the Climate Pollution Reduction Grants Program, engagement with low-income and disadvantaged communities (LIDACs) was a priority of this public participation process. Per the Environmental Protection Agency, planning grant recipients must conduct meaningful engagement with affected LIDACs in the development of the planning grant deliverables.

Per the Climate Pollution Reduction Grants Program: Technical Reference Document for States, Municipalities, and Air Pollution Control Agencies:

In the context of climate action planning, a meaningful engagement process ensures that the full range of the potential impacts (both benefits and disbenefits) of greenhouse gas emission reduction measures are understood and considered. Such engagement can help ensure that planning grant recipients:

- Communicate with residents of LIDACs about greenhouse gas reduction measure opportunities in their areas;
- Minimize to the extent possible any anticipated disbenefits to residents of LIDACs;
- Identify and incorporate community-driven priorities into plan design and engage with residents of LIDACs throughout plan implementation; and,
- Continue engagement with residents, leaders, and representatives of LIDACs into the future.

Engagement strategies can cover multiple communities and should be inclusive of linguistic, cultural, institutional, geographic, and other differences to assure meaningful participation. Meaningful engagement under the Climate Pollution Reduction Grant program should include early outreach, sharing information, and soliciting input on the Priority Action Plan and Comprehensive Action Plan development, especially in the LIDACs.

To ensure compliance with the above guidance, the NWARPC actively engaged with Madison, Washington, and Benton counties and took a targeted approach to engagement with LIDACs within the counties after the LIDAC identification and analysis task was complete. This appendix summarizes those efforts. Note that this appendix only summarizes the engagement efforts undertaken for the Priority Action Plan phase of the project.

PUBLIC ENGAGEMENT PLAN

As the first deliverable for the engagement process, a public engagement plan (PEP) for the Priority Action Plan process was developed by Olsson to guide public and stakeholder participation efforts. The PEP was continuously updated throughout the Priority Action Plan process and will continue to be revised throughout the Comprehensive Action Plan and Status Report phases of the larger project.

The PEP included general guidelines for the engagement process, which public engagement spectrums were being utilized, and a detailed schedule of engagement tactics and coordination tasks.

To view the entire PEP, see Public Engagement Plan as follows.

Public Engagement Plan

NORTHWEST ARKANSAS ENERGY AND ENVIRONMENT INNOVATION ACTION PLAN

Northwest Arkansas Regional Planning Commission (NWARPC)



"Public engagement is a process that brings people together to address issues of common importance, to solve shared problems, and to bring about positive social change. Effective public engagement invites average citizens to get involved in deliberation, dialogue, and action on public issues that they care about. And it helps leaders and decision makers better understand the perspectives, opinions, and concerns of citizens and stakeholders."

- Unknown

General Guidelines

Review and Quality Control. All public-facing material will be reviewed by the Northwest Arkansas Regional Planning Commission (NWARPC) prior to publishing to ensure the material is consistent with the organization's preferred messaging, brand, and communication style.

Work Sharing and Coordination. Each item/task shown in this PEP will be developed through coordination between Olsson and the NWARPC. Olsson will share marketing materials with the NWARPC's project manager and staff members for distribution.

Engagement Tactics vs. Coordination Tasks. Within the body of this PEP, Engagement Tactics (ET) and Coordination Tasks (CT) are referenced. ETs refer to times when Olsson or NWARPC will actively be engaging with stakeholders and/or the public. CTs refer to times of coordination and planning for ETs to function successfully.

PEP Snapshot

NWARPC PROJECT CONTACTS

Tim Conklin

Nicole Gibbs

PUBLIC ENGAGEMENT SPECTRUM LEVELS

Inform, Consult, and Involve

Phase One: Priority Action Plan (PAP)

PUBLIC ENGAGEMENT SPECTRUM LEVEL(S)

Inform, Consult, and Involve

PHASE ONE SUMMARY

- The established Stakeholder Committee will serve in an advisory capacity to NWARPC in the development of the Priority Action Plan.
- Multiple engagement tactics will be used to complete the above-mentioned activities, including a virtual stakeholder meeting, in-person public open house meetings, and initial development of a project webpage, social media, email blasts, and public survey.

GENERAL TIMEFRAME

September 2023 through December 2023

SCHEDULE OF ENGAGEMENT TACTICS (ET) AND COORDINATION TASKS (CT)

COMPLETE?	TYPE	TASK + DESCRIPTION	LEAD PARTY	DATE
Х	ET	Public Survey Launch. NWARPC will create a survey to gather public input about the communities' priorities related to the reduction of climate pollution. Results will be used to inform the PAP.	NWARPC	9/12/23
X	СТ	Stakeholder Identification. NWARPC will create the first draft of the stakeholder committee member list. Olsson will review and provide comments. NWARPC will finalize the member list and gather individual contact information for each stakeholder. NWARPC will be responsible for communicating with the Stakeholder Committee.	NWARPC	9/29/23
Х	СТ	Prep Meeting for Stakeholder Committee Meeting #1. Prior to Stakeholder Committee Meeting #1, Olsson will meet virtually with NWARPC and lead a meeting to discuss the draft plan for Stakeholder Committee Meeting	Olsson	10/4/23

PUBLIC ENGAGEMENT PLAN

		#1. The purpose of this prep meeting is to		
		gather NWARPC feedback on the program for Stakeholder Committee Meeting #1.		
X	СТ	LIDAC Assessment. Olsson will conduct a LIDAC assessment consistent with guidance provided publicly by the EPA. The results of the LIDAC assessment will	Olsson	10/6/23
		be documented.		
X	СТ	Project Webpage Draft Content. Olsson will coordinate with NWARPC to prepare initial material for the project webpage to be posted by 10/13/23. Information will include project description and purpose, open house meeting information and a link to the survey and idea box.	Olsson	10/6/23
X	СТ	Marketing and Outreach Materials. Olsson will develop content for three social media posts by the NWARPC account, three email blasts, and one press release to advertise the public open houses, survey, and pop-up events.	Olsson	10/6/23
X	ET	Stakeholder Committee Meeting #1. Olsson will host a two-hour virtual Zoom Stakeholder Committee Meeting #1, staffed with four Olsson team members. NWARPC will be responsible for staffing the meeting, as well. The purpose of the meeting is to educate stakeholders on the purpose of the project, the timeline, anticipated outcomes, and previous recommendations from existing regional plans. If deemed necessary, separate breakout sessions will be included with distinct technical topics. Olsson will prepare the program for the meeting and exercise(s) to get feedback on prior recommendations and their alignment with future implementation funding. This meeting will be recorded.	Olsson	10/12/23, 11 a.m. – 1 p.m. via Zoom

PUBLIC ENGAGEMENT PLAN

X	СТ	Prep Meeting for Public Open House Meeting #1. Prior to Public Open House Meeting #1, Olsson will meet virtually with NWARPC and lead a meeting to discuss the draft plan for Public Open House Meeting #1. The purpose of this prep meeting is to gather NWARPC feedback on the program for Public Open House Meeting #1.	Olsson	10/12/23, 3 p.m.
X	СТ	Prepare Public Meeting Materials. Olsson will work with NWARPC to develop content for the open houses, including up to eight (8) stations with display boards or posters, sign in sheets, comment forms, and handouts.	Olsson	10/17/23
Х	ET	LIDAC Outreach. Based on community analysis, targeted outreach to LIDACs will include posters advertising the open house meetings and survey, social media posts, and emails in English, Spanish, and Marshallese in the LIDAC communities.	Olsson / NWARPC lead translations	10/18/23
X	СТ	Stakeholder Committee Meeting #1 Summary Deliverable. Olsson will prepare a concise summary of the process and findings from Stakeholder Committee Meeting #1. This deliverable will be an appendix to the PAP.	Olsson	10/18/23
X	СТ	Public Open House Outreach #2. Repost social media and consider sending reminder emails.	NWARPC	10/23/23 (morning before afternoon open house)
Х	СТ	Public Open House Outreach #3 (Final). Repost social media and consider sending reminder emails.	NWARPC	10/26/23 (morning before afternoon open house)
X	ET	In-Person Public Open House Meetings. NWARPC will host two in-person public open house meetings to introduce the project, prioritized recommendations established by the Stakeholder	NWARPC leading / Olsson assisting	Carroll Electric Community Room in Huntsville –

PUBLIC ENGAGEMENT PLAN

		Committee, and direct the public to the online public survey. Olsson will attend with three to four (3-4) staff people if available.		10/23; 4-7 p.m. • Jones Center in Springdale – 10/26; 4-7 p.m.
Х	СТ	Survey Closes. NWARPC will close the survey and provide the results to Olsson to incorporate into Stakeholder Meeting #2.	NWARPC	10/30/23
X	ET	Stakeholder Committee Meeting #2. Olsson will host a two-hour virtual Zoom Stakeholder Committee Meeting #2, staffed with four Olsson team members. NWARPC will be responsible for staffing the meeting, as well. The purpose of the meeting is to share a draft of the prioritized PAP supplement measures and will include commenting exercises to gather feedback on the draft measures. Olsson will prepare the program for the meeting and feedback exercise(s). This meeting will be recorded.	Olsson	11/2/23, 11 a.m. – 1 p.m. via Zoom
Х	СТ	Engagement Summary (Complete for Phase One - PAP). Olsson will finalize the complete engagement summary for the PAP phase.	Olsson	11/16/23
	СТ	NWAPRC Board Meeting. Olsson will attend with one staff person to help present the final PAP.	NWARPC / Olsson	12/6/23, 1:30 p.m.

Phase Two: Comprehensive Action Plan (CAP)

GENERAL TIMEFRAME

To be prepared upon notice-to-proceed for phase two.

Phase Three: Status Report (SR)

GENERAL TIMEFRAME

To be prepared upon notice-to-proceed for phase three.

STAKEHOLDER COMMITTEE

In coordination with the consultant team, the Northwest Arkansas Regional Planning Commission (NWARPC) identified potential members for the stakeholder committee. These members were identified, in part, because of their eligibility to participate in the CPRG implementation grant process and associated Notice of Funding Opportunity, and/or their ability to implement the identified priority action items. The NWARPC worked to ensure representation from a variety of sectors. Email invitations were extended to the identified stakeholders to join the committee. The table below and on the following page details the makeup of the stakeholder committee.

CATEGORY	ORGANIZATION
Project Partners	ADEQ
Project Partners	Metroplan
Project Partners	Fort Smith
Project Partners	Arkansas Department of Transportation (ARDOT)
Project Partners	Olsson
Project Partners	Northwest Arkansas Regional Planning Commission (NWARPC)
City/County	Fayetteville
City/County	Springdale
City/County	Rogers
City/County	Bentonville
City/County	Bentonville Utilities
City/County	Washington County
City/County	Benton County
City/County	Siloam Springs
Transportation	ORT
Transportation	Razorback Transit
Transportation	XNA
Education/Health	University of Arkansas Sustainability Officer
Education/Health	University of Arkansas
Education/Health	NWACC
Education/Health	Northwest Technical Institute
Education/Health	Washington Regional
Education/Health	Mercy
Education/Health	Northwest Medical Center
Education/Health	UAMS

CATEGORY (CONTINUED)	ORGANIZATION (CONTINUED)
Community Partners	Illinois River Watershed Partnership
Community Partners	Beaver Watershed Alliance
Community Partners	Beaver Water District
Community Partners	NWA Council
Community Partners	UAEX
Community Partners	Walton Family Foundation
Community Partners	Trailblazers
	Runway Group
	Watershed Conservation Resource Center
Community Partners	NWA Land Trust
Community Partners	The Nature Conservancy
Community Partners	Audubon Delta
Industry-Energy	Arkansas Advanced Energy Association
Industry-Energy	Stitt Energy
Industry-Energy	Entegrity
Industry-Energy	Carroll Electric
Industry-Energy	Ozarks Electric
Industry-Energy	SWEPCO
Employers	Walmart
Employers	JB Hunt
Employers	Georges
Employers	Tyson
Employers	Simmons Food
Employers	McKee Foods
Employers	Arvest
School Districts	Fayetteville School District
	Rogers School District
	Bentonville School District
	Springdale School District
Madison County	Huntsville School District
Madison County	County Government
	Huntsville City Government
	Boston Mtn Solid Waste
	Benton County Solid Waste District
Solid Waste	Waste Management Ecovista Tontitown Landfill
	Newell Development
Building/Construction	Specialized Realty Group

MARKETING AND OUTREACH EFFORTS

Various marketing and outreach tools were developed and utilized throughout the engagement process, including email blasts, social media boosted and non-boosted posts, press releases, posters/flyers, and a project webpage. Events were also attended by the project team to further spread the word about the project.

Project Webpage

NWARPC hosted and regularly updated a <u>project webpage</u> on their website, in which materials were available in English, Spanish, and Marshallese.



ENERGY & ENVIRONMENT INNOVATION PLAN



The Division of Environmental Quality (DEQ),
City of Fort Smith, Metroplan, and Northwest
Arkansas Regional Planning Commission
(NWARPC) are leading an initiative to develop a
plan that enables access to and enhances
Arkansas's competitiveness for federal funding
for energy infrastructure and supports
investment in technologies and practices that

reduce pollutant emissions, create high-quality jobs, and spur economic growth in the state. You can find updated information about this plan at the Arkansas Department of Energy and Environment Energy



ENVIRONMENT

Events Attended

The project team attended the following events and hosted a table about the project:

- September 28, 2023 Smart Growth for Source Water Protection Forum #6
- September 30, 2023 NWA Drive Electric Event
- October 6, 2023 Square 2 Square Bicycle Ride

Email Outreach

The following emails were sent to NWARPC contact lists:

- October 2, 2023 Stakeholder Committee Energy and Environment Innovation (EEI)
 Plan Request for Stakeholder Committee
- October 3, 2023 TAC/RPC Info Email Energy and Environment Innovation (EEI) Plan Launch!
- October 13, 2023 Stakeholder Committee Follow-up
- October 13, 2023 Public Email Blast Arkansas Energy and Environment Innovation (EEI) Plan - We want to hear from you!
- October 23, 2023 Public Email Blast Follow-up

Press Releases

A press release was distributed on October 13, 2023, and was released by the Arkansas Times, Northwest Arkansas Democrat Gazette, KNWA FOX24, and AXIOS NW Arkansas. The release read as follows:

FOR IMMEDIATE RELEASE

Contact: Tim Conklin Phone: 479-751-7125 E-mail: tconklin@nwarpc.org

NWARPC ASKS FOR PUBLIC'S INPUT ON ENERGY AND ENVIRONMENT INNOVATION PLAN

SPRINGDALE, AR October 11, 2023 – The Northwest Arkansas Regional Planning Commission (NWARPC) is asking for the public's input on the Arkansas Energy and Environment Innovation (EEI) Plan to reduce pollutant emissions in the region.

Two public open houses are scheduled to share information about the planning process and gather the public's input on priority actions items. The open houses will be Monday, October 23 from 4:00-7:00 p.m. at the Carroll Electric Community Room, 5056 Hwy 214B in Huntsville and Thursday, October 26 from 4:00-7:00 p.m. at the Jones Center (Room 226), 922 E. Emma Ave., in Springdale. Both open houses are drop-in events.

In addition to the public open houses, NWARPC is asking for the public's input via an online survey and online idea box. Both the survey and idea box are available at www.nwarpc.org/energy-environment-innovation-plan.

The Arkansas EEI Plan is aimed at reducing pollutant emissions, creating high-quality jobs, and spurring economic growth in the state. NWARPC is collaborating with the Arkansas Department of Energy and Environment (ADEE), City of Fort Smith and Metroplan to develop the EEI Plan. The EEI Plan will enable Arkansas state and local government agencies to compete for federal grant funding for energy infrastructure and investments in technology. The EEI Plan development process is funded through a \$3 million grant to ADEE from the U.S. Environmental Protection Agency.

This initial phase of the planning process will result in recommendations for the Priority Action Plan to be included with other recommendations from across the state in 2024. The Priority Action Plan is the first phase of the EEI Plan. A second phase will develop recommendations for the Comprehensive Action Plan, anticipated in 2025. Together, the Priority Action Plan and Comprehensive Action Plan will make up the EEI Plan. Opportunities for future public input will be available throughout the entire planning process.

Those unable to attend the open houses can access event materials at www.nwarpc.org/energy-environment-innovation-plan beginning Monday, October 23.

For more information, contact Tim Conklin at tconklin@nwarpc.org, 479-751-7125.






Facebook Outreach

NWARPC boosted three <a>Facebook posts, as follows:

- October 18, 2023 Facebook Post (English/Spanish/Marshallese)
- October 20, 2023 Huntsville Open House
- October 23, 2023 Springdale Open House
- October 24, 2023 PILS Facebook Live Marshallese Community Event with Eric Fuselier (https://www.facebook.com/profile.php?id=61550332464692)







Poster/Flyer Outreach

NWARPC boosted three Facebook posts, as follows:

- October 18, 2023 Facebook Post for Survey and Idea Box (English/Spanish/Marshallese)
 - This post ran from October 18 to November 2, 2023, and received 158 engagements and reached 3,672 people.
- October 20, 2023 Huntsville Open House
 - This post ran from October 20 to October 24, 2023, and received 10 engagements and reached 424 people.
- October 23, 2023 Springdale Open House
 - This post ran from October 23 to October 26, 2023, and received 30 engagements and reached 296 people.

NWARPC also posted a non-boosted post on October 24, 2023 for the PILS Facebook Live Marshallese Community Event with Eric Fuselier

(https://www.facebook.com/profile.php?id=61550332464692).

STAKEHOLDER COMMITTEE MEETING #1 SUMMARY

To assist in the creation of the Priority Action Plan portion of the Northwest Arkansas Energy and Environment Innovation Plan, a virtual stakeholder committee meeting was held on October 12, 2023, from 11:00 a.m. to 1:00 p.m. via Zoom to educate and connect stakeholders with specific interests and influence on the project and to gather input on topics and measures.

Stakeholders were identified by the NWARPC, as previously described in **Stakeholder Committee**, and invited via email to attend. Attendees included representatives from many public, non-profit, and private sectors. For a complete list of meeting attendees, see **Stakeholder Committee Meeting #1 Attendees**. Representatives from the NWARPC and the consultant team facilitated the meeting. The meeting format included a welcome and brief introduction of the project team, and a presentation of the project, including an overview of the:

- Environmental Protection Agency's Climate Pollution Reduction Grants (EPA CPRG),
- Award of an EPA CPRG to the Arkansas Department of Energy and Environment (ADEE),
- Agreement between ADEE and NWARPC to develop a regional Priority Action Plan and Comprehensive Action Plan for Northwest Arkansas,
- Planned stakeholder and public engagement process,
- Notice of Funding Opportunity for implementation grants,
- Example greenhouse gas reduction measures, and
- Next steps.

Stakeholder Committee Meeting #1 Attendees

- Josh Beam, Benton County Road Department
- Wendy Bland, Benton County Solid Waste District
- Eric Boles, University of Arkansas Sustainability Department
- Andy Brewer, Olsson
- Frank Broadstreet, JB Hunt
- Chris Brown, City of Fayetteville
- John Coleman, Entegrity Partners
- Tim Conklin, Northwest Arkansas Regional Planning Commission
- Lane Crider, Beaver Water District
- Sunny Farmahan, Arkansas Department of Transportation
- Eric Fuselier, Olsson
- Joel Gardner, Ozark Regional Transit
- Nicole Gibbs, Northwest Arkansas Regional Planning Commission
- Bradley Hardin, Southwest Electric Power Company

- Chris Herrera, City of Springdale
- Brandi Holt, Huntsville City Government
- Dan Holtmeyer, NWA Council
- Glen Hooks, Audubon Delta
- Lance Jobe, City of Rogers
- Madison Kienzle, Benton County
- Leif Kindberg, Illinois River Watershed Partnership
- Travis Matlock, City of Bentonville Utilities
- John McCurdy, City of Rogers
- Chris McNamara, City of Fayetteville
- John Mulford, Fayetteville School District
- Dina Nash, Citizen's Climate Lobby
- Peter Nierengarten, City of Fayetteville
- Justin Northcutt, Ozarks Electric Cooperative
- Leif Olson, City of Fayetteville
- Stephanie Orman, City of Bentonville
- Taylor Osburn, Benton County Solid Waste
- Tyler Overstreet, City of Bentonville
- Jacqueline Perez, City of Springdale
- Aaron Pinedo, Arkansas Department of Transportation
- Taylor Plummer, Olsson
- Jodi Reynolds, Waste Management Ecovista Tontitown Landfill
- Stacey Roach, Olsson
- Becky Roark, Beaver Watershed Alliance
- Joshua Robertson, City of Fort Smith
- Bridget Russell, Washington County
- Janet Schwanhausser, Bentonville School District
- Nick Steinke, Olsson
- Orlo Stitt, Stitt Group
- Graham Thompson, Watershed Conservation Resource Center
- Jennifer Turner, City of Rogers
- Paul Wallace, Bentonville School District
- Katrina Wille, Olsson
- Jason Willey, Arkansas Department of Energy & the Environment
- Lydia Wilkerson, Benton County Solid Waste District

Stakeholder poll question exercises were interspersed throughout the presentation. Stakeholders were able to participate in the polls via QR codes linked to Mentimeter. The following is a summary of the poll questions asked and their respective results.

Poll Question #1

If you are aware of any other local or regional projects/plans related to energy and emission reduction, please tell us the name or provide a link.

- Fayetteville in process of developing an updated climate action plan
- UofA Climate Action Plan
- UofA Transportation Plan
- Audubon Delta and Arkansas Advanced Energy Association are launching a project aimed at improving electric transmission capacity in NWA. That's critical to adding more clean energy in the region.
- Rogers, AR solar farm. Not sure on info
- Jon that I am familiar with.
- Orlo Stitt
- https://www.orlando.gov/Initiatives/2018-Community-Action-Plan
- J.B. Hunt is working toward a 5MW solar array in Gentry.
- Holistically Green Living is about to train builders, appraisers, bankers, realtors, etc. in sustainable building.
- City of Rogers is installing solar arrays to serve municipal facilities.
- Holistically Green Living conducted a 90-minute program at the Fay. library last month.
- Large scale solar services agreement
- Bike share and e-scooter share
- Countless other projects. Refer to sustainability. Uark.edu
- J.B. Hunt will be installing a few electric car charging stations at a new office space in the upcoming months.

Poll Question #2

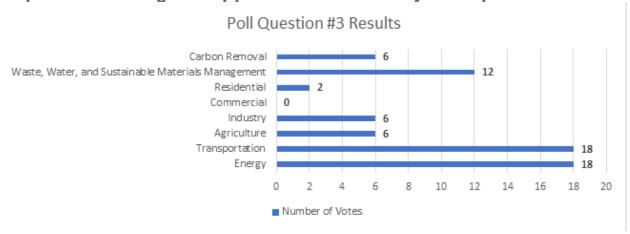
Has your agency/community implemented any projects/plans targeting reduction of energy consumption or greenhouse gas emissions? If so, what?

- Yes we've done this
- Stream restoration projects in Rogers establish riparian zones
- Also the already mentioned roundabout and bike projects"
- We are working toward our plan to reduction energy consumption by County facilities prior to using our EECBG.

- Fayetteville's Climate Action Plan
- The Arkansas Electric Vehicle Infrastructure Deployment Plan. Though it does not target reducing greenhouse has emissions directly.
- https://climate.colorado.gov/denver-80x50-climate-actionplan#:~:text=This%20climate%20action%20plan%20from,(from%20a%202005%20basel ine)
- Yes Fayetteville has implemented 10 MW of solar with battery storage at our two wastewater treatment plants.
- Carbon dioxide reduction has been the primary mission of The Stitt group for 45 years.
 (www.thestittgroup.com)
- 5 MW Solar Array
- City of Little Rock has recently issued a solar RFP aimed at moving to clean energy for its municipal power use. Perhaps worth visiting with Brittany Nichols and James Owen at the city for more info
- There are ongoing projects to preserve native prairie, riparian areas, forest canopy and other vegetation which sequester and hold carbon. These proven solutions need to be expanded in our region.
- Rogers is executing a major solar program which will cover all (I believe) city power needs

Poll Question #3

Which sector(s) should be prioritized for a successful implementation grant application? Choose your top three.



Poll Question #4

What is the most feasible or most implementable Priority Action for your organization?

- Construction and Demolition Waste
- Divert/reduce waste from landfill through a larger scale reuse program
- Would definitely be interested in implementing potentially several of these action points
- Community solar
- Solar and other carbon-based energy and fuels reduction projects
- Electrification of the UA's fleet vehicles, bus fleet, and lawn care tools
- Solar energy production, infrastructure, and equipment acquisition support for heavy duty ZEVs.
- Reduce NWA transmission load pocket issue so Flint Creek coal plant can be shut down
- Electrification of city fleets; development code amendments; bus stop improvements
- For our agency: Waste diversion/reduction; increasing recycling; increasing composting;
 C&D diversion; partner with ag industry to increase composting; large scale reuse;
 energy storage on govt facilities
- NWA community tree planting
- Holistically Green Living will maybe need to partner with a governmental entity on sustainable building training for new workers and builders already in existence. The U of A/NWTI project might fit.
- Fleet transition, solar, residential solar for low income, eV charging, recycling initiatives especially regionally
- Programs to reuse waste, including construction and demolition waste. For example, a Re-Source Park.
- Electrification of public and private river ports
- HOV lane on I-49
- Bus Rapid Transit along 71B corridor
- Solar Power is the vaccine to combat climate change distraction. Expanded solar power generation for homes, commercial, agriculture etc. is the future—AR government has not been favorable
- Programs to reuse waste (composting, etc.)
- Solsmart for communities to streamline permitting
- Regional development code template
- Regional recycling sort facility
- Complete streets policies

At the end of the meeting, stakeholders were asked to complete the following "next steps:"

- Help share the public outreach materials (to be shared by NWARPC)
- Take the public survey via the NWARPC project webpage
- Fill out the idea box via the NWARPC project webpage
- Mark their calendar for Stakeholder Meeting #2 on November 2, 2023, from 11:00 a.m. to 1:00 p.m.

To view the entire PowerPoint from the meeting, see **Stakeholder Committee Meeting #1 Presentation Slides** as follows.





HOUSEKEEPING Please keep yourself muted throughout the meeting · This meeting will be recorded • If you have technical difficulties during the meeting, email Stacey at sroach@olsson.com Nicole will provide the meeting presentation slides, the poll results, and public outreach marketing materials in a follow-up email • We will be using **Mentimeter** during today's meeting; you can participate using your phone, or by opening Mute button:

CPRG PLANNING GRANTS EPA awarded \$250 million in formula grants to states, tribes, and local governments under its Climate Pollution Reduction Grants (CPRG) Program. Grant recipients will use funds to develop plans for reduction of greenhouse gas (GHG) and other pollutant emissions within their covered jurisdiction. **CPRG IMPLEMENTATION GRANTS** EPA will award \$4.6 billion in competitive grants for measures developed under the CPRG planning grant. ▼ EPA anticipates awarding individual grants between \$2 million and \$500 million, with funding tiers allowing comparably sized projects to compete against one another. Implementation grant guidance issued September 2023 with applications due April 1, 2024.

Submission of CPRG priority plan is prerequisite to application for implementation grants.

5


6

2

Chat button:













8 1







SCORING

SUMMARY/APPROACH - 45 POINTS (18%)

Description of GHG Reduction Measures (20 points)

Demonstration of Funding Need (10 points)

Transformative Impact (15 points)

13 16




SCORING


One of the point of

14 17

PEPA intends to award approximately 30 to 115 grants ranging from \$2 million to \$500 million. Applications for grants must seek funding to implement measures that are included in the PCAP developed with funding from a CPRC planning grant. There are funding tiers based upon grant ranges, and applications will be evaluated against other applications within the same tier. Agroup of eligible applications applying as a coalition may not submit multiple applications for the same set of GHG reduction measures using different lead applicants. An eligible application may submit one application as the individual applicant and one application as the lead application as the lead application. Grants are intended to support measures for which dedicated funding or financing from other sources (e.g., BIL, IRA) is unavailable, or that leverage other sources of public and private funding to the fullest extent possible, prior to seeking CPRG funding.

NOTICE OF FUNDING OPPORTUNITY (NOFO)





SCORING OVERVIEW (250 POINTS TOTAL)

SUMMARY/APPROACH - 45 POINTS (18%)
GHG REDUCTION - 60 POINTS (12%)
OUTPUTS/OUTCOMES - 30 POINTS (12%)
LIDAC - 35 POINTS (14%)
JOBS - 5 POINTS (2%)
CAPABILITY/PAST PERFORMANCE - 30 POINTS (12%)
BUDGET - 45 POINTS (18%)

22

19

Overview of U.S.
Greenhouse Gas Emissions

NULL/News spa prof generations gass

1044/News spa prof generations/news-up-profitors gass

1.05%

NO

Agriculture

Carbon diousic COZ

Minum agra gaster gass

Carbon Dioxide 79.4 %

Total U.S. Greenhouse Gas Emissions by Economic Sector in 2021

Null June Agriculture

Trensportation

Trensportation

Trensportation

Transportation 28%

20 23

SCORING

BUDGET - 45 POINTS (18%)

Budget Detail (20 points)

Expenditure of Awarded Funds (15 points)

Reasonableness of Costs (10 points)

ARKANSAS GREENHOUSE GAS EMISSIONS

The power sector is currently the largest contributor to GHG Emissions in Arkansas

Carbon dioxide makes up 70% of Arkansas GHG emissions followed by methane (19%), nitrous oxides (10%), and fluorinated gases (3%)

28%

24%

21%

16%

7%

3%

Ariansa Greenhouse Gas Emissions (CO,e). 2020 obtained from U.S. EPK's inventory of U.S. Greenhouse Gas Emissions and Sinks by State: 1990-1990-1990.



EXAMPLE GHG REDUCTION MEASURES

ELECTRIC POWER SECTOR

Renewable portfolio standards and/or clean electricity standards;



- Energy efficiency portfolio standards;
- Emission trading systems (e.g., cap-and-trade programs) and carbon pricing measures;
- GHG performance standards for electric generating units;



EXAMPLE GHG REDUCTION MEASURES

ELECTRIC POWER SECTOR

Installation of renewable energy and energy storage systems on municipal facilities;



- Programs to support smart-grid and/or behind-the-meter technologies to reduce power losses, reduce peak demand, and enable consumer participation in distributed generation;
- Policies and measures to streamline permitting for renewable energy projects;

29

28

EXAMPLE GREENHOUSE GAS REDUCTION

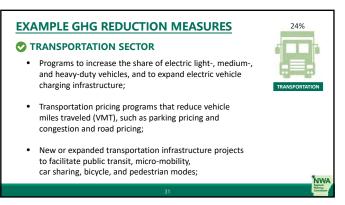
EXAMPLE GHG REDUCTION MEASURES

ELECTRIC POWER SECTOR

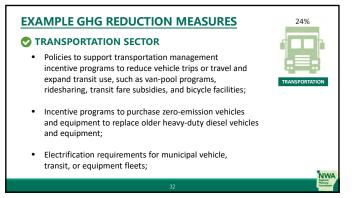
Targeted incentives for installation of renewable energy and energy storage systems on commercial and residential buildings, such as net metering, tax credits, rebates, and streamlined interconnection standards;

28%

Development of distributed or community-scale renewable energy generation, microgrids, or vehicle-to-grid infrastructure in disadvantaged communities, including remote and rural regions.



31 34



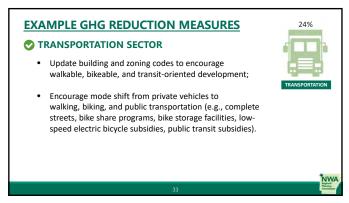
EXAMPLE GHG REDUCTION MEASURES

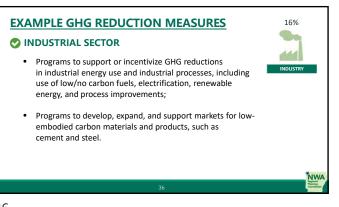
INDUSTRIAL SECTOR

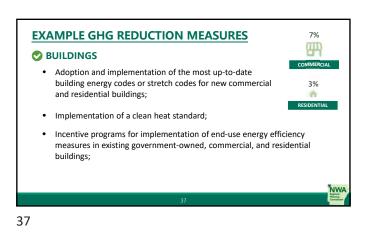
Standards addressing GHG emissions from industrial facilities and from energy production sectors, including emissions from industrial process heat and industrial processes;

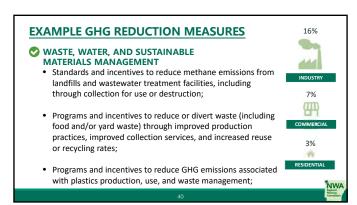
Programs to support or incentivize implementation of energy efficiency measures in industry, including energy audits, strategic energy management, equipment upgrades, and waste heat utilization;

32 35









EXAMPLE GHG REDUCTION MEASURES

**DUILDINGS

• Incentive programs for the purchase of certified energy-efficient appliances, heating and cooling equipment, lighting, and building products to replace inefficient products;

• Programs and policies to promote electrification of government-owned, commercial, and residential buildings;

• Programs and policies to accelerate the incorporation of efficient electric technologies and electric vehicle charging at new single-family, multi-unit, or affordable residential buildings and commercial buildings, including building codes related to electric vehicle charging;

EXAMPLE GHG REDUCTION MEASURES

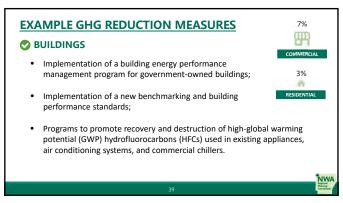
WASTE, WATER, AND SUSTAINABLE
MATERIALS MANAGEMENT

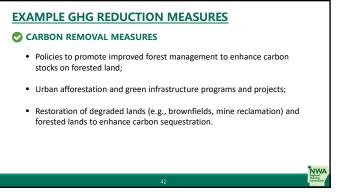
Programs to expand composting and bio-digestion
infrastructure to reduce GHG emissions and increase
beneficial use of organic waste;

Policies and programs to reduce construction and demolition
waste through building reuse, deconstruction, and material
diversion and reuse;

Installation of renewable energy and energy efficiency
measures at wastewater treatment facilities.

38 41









Event/Deliverable	Date/Due Date
Public Engagement Meetings	October 23 & October 26
Stakeholder Meeting #2	November 2, 2023
NWARPC Priority Plan Supplement to ADEE	December 1, 2023
ADEE Priority Plan to EPA	March 1, 2024
CPRG Implementation Grant Applications	April 1, 2024
Comprehensive Plan Supplement	February 28, 2025
Status Report Supplements	March 1, 2027



PUBLIC OPEN HOUSES SUMMARY

To assist with the creation of the Priority Action Plan segment of the Northwest Arkansas Energy and Environment Innovation Plan, two public open houses were held to present information to the public and gather input on preferred measures via the public survey. Public Open House #1 was held on October 23, 2023 (Carroll Electric Community Room, Huntsville, AR) from 4:00 p.m. to 7:00 p.m.; and Public Open House #2 was held on October 26, 2023 (The Jones Center, Springdale, AR) from 4:00 p.m. to 7:00 p.m.

The public was invited to attend via email, website information, flyers, and boosted social media posts. Attendees included representatives from public, non-profit, and private sectors—refer to the *Public Open House #1 Attendees* and *Public Open House #2 Attendees* for a full list of attendance. Representatives from the NWARPC and the consultant team facilitated both open houses and related discussions with attendees, as well as worked together to develop the content for the open houses. The public open house content included eight stations with display boards/posters, sign-in sheets, and handouts. The posters included the following content:

- Welcome / please sign in;
- NWARPC Regional Plan Phases;
- Environmental Protection Agency's Climate Pollution Reduction Grants (EPA CPRG);
- Award of an EPA CPRG to the Arkansas Department of Energy and Environment (ADEE);
- Award of funding from ADEE to NWARPC to develop a Priority Action Plan supplement;
- Greenhouse gas (GHG) emissions across major sectors in Arkansas;
- NWARPC's previous planning efforts and plans:
- Invitation to participate in the public survey in English/Spanish/Marshallese while following along with the following topic posters: Reliable Low and Zero-Emissions Energy, Efficiency and Waste Minimization, Electrification, Workforce and Technical Assistance, and Sequestration; and
- Thank you / next steps.

All open house materials were posted to the project website following the open houses. Marshallese and Spanish interpreters were available in Springdale to accommodate the unique local population's language needs. Public feedback was gathered via the state's public survey and idea box in English, Marshallese, and Spanish.

Public Open House #1 Attendees [October 23, 2023]

- Cameron Caja, Polaris High Performance Homes
- Kenneth Lovett, Citizen
- Steve Starrett, Halff Assoc.
- · Travis Dotson, City of Huntsville
- Charlie Spakes, Utility Provider
- Larry Garrett, Madison Co.
- Nicole Gibbs, NWARPC
- Mariah Crews, Olsson
- Andy Brewer, Olsson
- Tim Conklin, NWARPC
- Brandi Holt, City of Huntsville
- Eric Fuselier, Olsson

Public Open House #2 Attendees [October 26, 2023]

- Tim Conklin, NWARPC
- Christopher Savage, Marek Industries
- Heather Ellzey, City of Fayetteville
- Jay Hoyt, First Christian Church of Bentonville
- Darryl Holliday, UADA
- Ronaldo Kabua, PILS
- Philmar Mendoza Kabua, PILS
- Andy Brewer, Olsson
- Don Lourie, ColvillaCompost.com
- Rob Smith, NWA Council
- Shannon Weathers, Emerald Solutions
- Eric Fuselier, Olsson
- Danny Forkner
- Tim Reavis, NWARPC
- Gary Wilson
- Peter Nierengarten, City of Fayetteville
- Orlo Stitt, The Stitt Group
- Mary Stitt, The Stitt Group
- Charlie Spakes, Utility Provider
- Robin Mizell, Black Hills Energy
- Michelle Pedro, ACOM

- Nicole Gibbs, NWARPC
- Valerie Miller, Olsson
- Stacey Roach, Olsson
- Mayor Stephanie Orman, Bentonville
- Gary Wilson, Bentonville

To view the posters from the open houses, see *Public Open House Posters* as follows.



NWARPC Energy & Environment Innovation Plan

WELCOME Please sign in

Northwest Arkansas Regional Planning Commission (NWARPC)

Regional Plan Phases

THIS is what we're working on right now!

1

2

3

PRIORITY ACTION PLAN

SEPT 2023 - NOV 2023

- Review existing regional action plans
- Public and stakeholder engagement
- Prepare at least three Priority Actions for inclusion in statewide plan

COMPREHENSIVE ACTION PLAN

MARCH 2024 - FEB 2025

- Public and stakeholder engagement
- Prepare at least three additional Comprehensive Actions for inclusion in state-wide plan

STATUS UPDATES

BEGINNING IN 2027

- Required to report on progress made
- Project updates will be made available to the public

What is this all about?

U.S.
Environmental
Protection
Agency's (EPA)

Climate Pollution Reduction Grant (CPRG)







Arkansas Department of Energy and Environment

- Awarded \$3 million planning grant from EPA to create an Arkansas Energy and Environment Innovation Plan
- Plan will make state and local governments eligible for future CPRG Implementation Grants







PURPOSE OF THE PLANNING GRANT

To ensure targeted investment in energy infrastructure and technologies that **reduce pollutants**, **create high-quality jobs**, and **spur economic growth** in your region and across the state.

OUR ASK OF YOU

Take the survey so we can understand what kinds of pollutant reduction incentive programs or specific projects you would like us to include both in the state and region-specific plans.

You'll learn more about the survey questions on the following posters.

THIS is what we need your help with!

Northwest Arkansas Regional Planning Commission

- Awarded funding for an NWA regional plan to be included in state-wide plan
- Partners: Arkansas Dept. of Energy & Environment, Metroplan, NWA Regional Planning Commission, and the City of Fort Smith


















28%


- The power sector is currently the largest contributor to greenhouse gas emissions in Arkansas
- Carbon dioxide makes up 70% of Arkansas greenhouse gas emissions followed by methane (19%), nitrous oxides (10%), and fluorinated gases (3%)













3%


TRANSPORTATION

AGRICULTURE

INDUSTRY

COMMERCIAL

RESIDENTIAL




The Northwest Arkansas Regional Planning Commission has been working on pollutant reduction efforts for a long time.

Here are some examples of other projects they've worked on.




NWA BICYCLE AND PEDESTRIAN MASTER PLAN



NWA OPEN SPACE PLAN




NWA VISION ZERO PLAN



CONNECT NWA





CONGESTION MANAGEMENT PROCESS



NWA TRANSPORTATION SYSTEMS MANAGEMENT AND OPERATIONS



NWA INTELLIGENT TRANSPORTATION SYSTEM

It's time to take the survey!

Take the survey by scanning the QR code below or pulling up the website listed below and pressing the "Take the Survey" button.

ENGLISH / SPANISH



MARSHALLESE



You can answer each question by following along with the upcoming posters.

nwarpc.org/energy-environment-innovation-plan

Reliable Low and Zero-Emissions Energy

Reducing emissions from energy production.



SMALL-SCALE SOLAR

Example: Incentives for solar panels at individual residences and small businesses



LOW-GREENHOUSE GAS HYDROGEN

Example: Incentives for hydrogen-combustion capable turbines, pipeline infrastructure, hydrogen fueling stations, and facilities that produce hydrogen using renewables or carbon capture



MEDIUM-SCALE SOLAR

Example: Incentives and enabling policies for neighborhood/community-scale solar projects and solar panels at large businesses



ELECTRIC GRID UPGRADES NEEDED FOR LOW AND ZERO-EMISSIONS GENERATION SOURCES

Example: Assistance with electric grid interconnection costs for low and zero emissions power generation sources, such as renewables, nuclear, and hydrogen



LARGE-SCALE SOLAR

Example: Incentives for utility-scale solar energy production to supply the power grid



BATTERY STORAGE

Example: Incentives for batteries to store electricity from renewable energy



AGRICULTURE AND SOLAR FIELD DEMONSTRATIONS

Example: Incentives for demonstrations that use crop and grazing land for both agriculture and solar energy generation

Efficiency and Waste Minimization

Making the best use of our resources. Avoiding waste. Doing more with the same amount of (or less) energy and pollution.



MATERIALS MANAGEMENT & RECYCLING

Example: Incentives to demonstrate new processes that use or reuse materials more productively and sustainably over their entire life cycles



TRANSPORTATION CHOICE

Example: Incentives for transportation infrastructure (roads, transit routes, sidewalks, paths, and trails) that help people more easily choose or transition between options such as walking, biking, transit, and micromobility (e-bikes, e-scooters)



CONNECTED COMMUNITIES

Example: Local policies and incentives that encourage more compact, walkable, and transit-oriented development



COMPLETE & GREEN STREETS

Example: Build/retrofit streets to enable safe use and support mobility of all users and to reduce stormwater runoff, improve water quality, and mitigate urban heat island effects



INTELLIGENT TRANSPORTATION SYSTEMS (ITS) & TRAFFIC MANAGEMENT CENTERS (TMCS)

Example: Incorporate technology (cameras, sensors) into traffic monitoring to reduce emissions by improving driving, parking, delivery, and traffic signal efficiency



AGRICULTURAL WASTE

Example: Incentives to treat or capture pollution in manure



LANDFILL AND DIGESTER GAS CAPTURE & REUSE

Example: Incentives for equipment needed to capture methane from landfills or farm digesters (big tanks that hold livestock waste) for use in electricity production, heating, and powering heavy-duty vehicles and equipment



COMPOSTING

Example: Grants to pilot community-wide compost pickup programs



ENERGY EFFICIENCY

Example: Incentives for projects that reduce the energy consumed by equipment, appliances, and technologies

Electrification

Running more things on electricity where it makes sense.



PERSONAL ELECTRIC VEHICLES (EVS)

Example: Incentives to reduce upfront barriers to personal electric vehicle ownership (which can include battery, plug-in hybrid, and hydrogen fuel cell vehicles)



ELECTRIC FLEETS AND EQUIPMENT

Example: Incentives for replacement or retrofit of current bus, truck, train, barge, agricultural, and port equipment with all-electric or fuel cell equivalents



ELECTRIC VEHICLE SUPPORTING INFRASTRUCTURE

Example: Incentives for electric vehicle charging equipment and electrical upgrades necessary to install charging equipment

As the electricity sector reduces its emissions through installation and operation of low and zero-emission generation, other sectors can reduce their emissions by switching from traditional fuels to electricity.



ELECTRIC APPLIANCES

Example: Incentives to retrofit existing residential and commercial buildings with allelectric appliances (e.g., replacement of gas furnaces with highly efficient electric heat pumps)



ZERO-ENERGY BUILDINGS

Example: Incentives for the construction of buildings that are air-tight, well insulated, and energy efficient

Workforce and Technical Assistance

Getting people ready to work new jobs in renewable energy and sustainability.



WORKFORCE DEVELOPMENT

Example: Incentives to technical colleges or similar institutions to create or expand renewable energy, energy efficiency, and electric vehicles technician training programs



TECHNICAL ASSISTANCE

Example: Provide information and training to public and private organizations to implement Energy & Environment Innovation measures (e.g., train water/wastewater engineers about greenhouse gasreducing equipment and practices)

Sequestration

Capturing pollutants out of the air or before they are emitted.



CARBON CAPTURE & SEQUESTRATION (CCS)

Example: Incentives to install carbon capture equipment, for the development of carbon dioxide pipelines, and sequestration (storage) wells

Definitions

Carbon Capture - The trapping of carbon dioxide just after it has been emitted but before it can enter the atmosphere. The carbon dioxide is then compressed into a liquid and stored in tanks or distributed via pipelines to sequestration (storage) wells.

Carbon Sequestration - The long-term storage of captured carbon, often by being pumped into a storage well deep underground.

Note: CCS projects are often paired with large greenhouse gas (GHG)-emitting facilities such as energy, manufacturing, or fuel production facilities.



STREAMLINE PERMITTING FOR CARBON SEQUESTRATION WELLS

Example: Implement state-level permitting of sequestration wells to speed and streamline the permitting process



TREES & NATURAL AREAS - CONSERVATION, RESTORATION & EXPANSION

Example: Incentives to conserve natural lands and to plant trees and native plants along streets, highways, interstates, and between agricultural fields



SUSTAINABLE FARMING METHODS

Example: Incentives for farmers and ranchers to implement and document sustainability best practices that reduce energy use, fertilizer use, and/or sequester carbon



THANK YOU!

Share our Facebook posts!



Take the survey!



Have an idea?



Watch your email for project updates!



STAKEHOLDER COMMITTEE MEETING #2 SUMMARY

To continue the development of the Priority Action Plan, a second stakeholder committee meeting was held on November 2, 2023, from 11:00 am to 1:00 p.m. via Zoom to share information with the stakeholders and gather their input.

Stakeholders were identified by the NWARPC, as previously described in **Stakeholder Committee**, and invited via email to attend. Attendees again included representatives from many public, non-profit, and private sectors. For a complete list of meeting attendees, see the **Stakeholder Committee Meeting #2 Attendees**. Representatives from the NWARPC and the consultant team facilitated the meeting. The meeting format included a welcome and brief introduction of the project team, and a presentation of the project and proposed measures, including:

- A recap of the previous stakeholder meeting,
- Greenhouse gas emissions for the United States and Arkansas, and an approximation of greenhouse gas emissions in Northwest Arkansas
- The path to proposed measures to reduce greenhouse gas emissions in Northwest Arkansas including a review of existing plans, feedback from in-person and online public and stakeholder engagement activities, and public survey,
- · Proposed Priority Action Plan measures, and
- Next steps.

Stakeholder Committee Meeting #2 Attendees

- Aaron Pinedo, Arkansas Department of Transportation
- Alan Athey
- Andy Brewer, Olsson
- Anthony Hunter
- Aury Kangelos, Olsson
- Becky Roark, Beaver Watershed Alliance
- Bernadette Rhodes, Metroplan
- Brandi Holt, Huntsville City Government
- Casey Covington
- Casey Wilhelm
- Chris Brown, City of Fayetteville
- · Chris Herrera, City of Springdale
- Chris McNamara, City of Fayetteville
- Cristina Scarlat, Northwest Arkansas Regional Planning Commission
- Dan Weese, City of Bentonville

- David Criswell (Trailblazers) (David Criswell)
- Dina Nash, Citizen's Climate Lobby
- Eric Boles, University of Arkansas Sustainability Department
- Eric Fuselier, Olsson
- Frank Broadstreet, JB Hunt
- Graham Thompson, Watershed Conservation Resource Center
- Jamie Vernon, Waste Management Ecovista Tontitown Landfill
- Jason Willey, Arkansas Department of Energy & the Environment
- Jennifer Turner, City of Rogers
- Jodi Reynolds, Waste Management Ecovista Tontitown Landfill
- John McCurdy, City of Rogers
- Joshua Robertson, City of Fort Smith
- Justin Northcutt, Ozarks Electric Cooperative
- Katrina Wille, Olsson
- Leif Kindberg, Illinois River Watershed Partnership
- Leif Olson, City of Fayetteville
- Markos Mylonas
- Meredith Bergstrom | WFF (Meredith Bergstrom)
- Michelle Queen, Olsson
- Mikayla Shaddon
- Nick Steinke, Olsson
- Nicole Gibbs, Northwest Arkansas Regional Planning Commission
- Orlo Stitt, Stitt Group
- Peter Nierengarten, City of Fayetteville
- Quinton Harris
- Rebecca Pinson
- Rob Smith, Northwest Arkansas Council
- Robin Mizell, Black Hills Energy
- Robyn Reed, Boston Mountain Solid Waste
- Stacey Roach, Olsson
- Tim Conklin, Northwest Arkansas Regional Planning Commission
- Trent Jones
- Wendy Bland, Benton County Solid Waste District

During the presentation of proposed Priority Action Plan measures, the project team welcomed discussion from the stakeholder committee to understand the measures their agency or

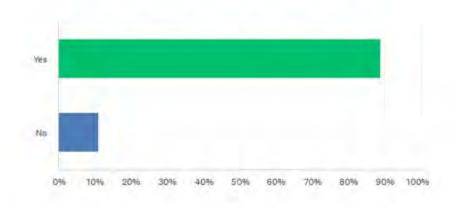
organization would likely be able to support through implementation. The stakeholders also suggested refinement of some language to clarify the intent of the measure and discussed the possibility of combining measures to create a more compelling implementation grant application.

Following the discussion of proposed Priority Action Plan measures, stakeholders were asked to complete a survey that included their name, agency or organization, and their email address. Of the 20 participants that responded, 16 believed their agency or organization would be open to leading or being part of a coalition to lead any of the Priority Action Plan measures. The top two measures of interest to the stakeholders were, "Develop and implement a program to improve or increase carbon sequestration on city-owned lands and using a program of land conservation and acquisition," (11 votes) and "Reduce automobile trips and incentivize more efficient and lower/no emission modes of transportation" (10 votes). All respondents said they would be interested in attending a future discussion about implementation grants. The meeting concluded with an overview of the next step actions and the stakeholders being thanked for their participation.

The following includes the survey questions and responses from the meeting.

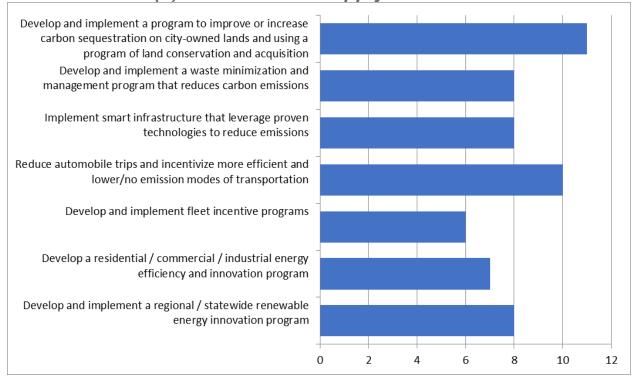
Survey Question

Do you believe your agency/organization would be open to leading or being part of a coalition to lead any of the Priority Action Plan measures?



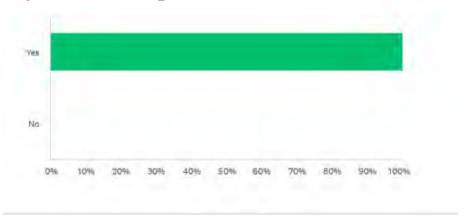
Survey Question

Which measure(s)? Check all that apply.



Survey Question

Would you be interested in attending a future discussion about implementation grants?



To view the entire PowerPoint from the meeting, see **Stakeholder Committee Meeting #2 Presentation Slides** as follows.








ENERGY & ENVIRONMENT INNOVATION PLAN **PURPOSE, COORDINATION, & ACTIVITIES** NWA

3 4













9 1

NOTICE OF FUNDING OPPORTUNITY (NOFO)


IMPLEMENTATION GRANTS

EPA intends to award approximately 30 to 115 grants ranging from \$2 million to \$500 million.
Applications for grants must seek funding to implement measures that are included in the PCAP developed with funding from a CPRG planning grant.
There are funding tiers based upon grant ranges, and applications will be evaluated against other applications within the same tier.

A group of eligible applications applying as a coalition may not submit multiple applications for the same set of GHG reduction measures using different lead applicants.

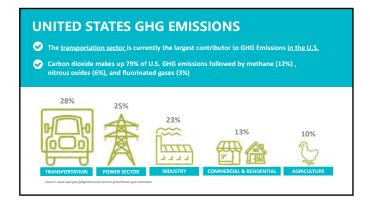
A neilgible application may submit one application as the individual applicant and one application as the lead applicant for a coalition.

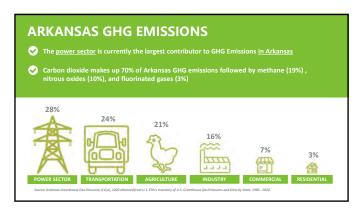
Grants are intended to support measures for which dedicated funding or financing from other sources (e.g., Bll, IRA) is unavailable, or that leverage other sources of public and private funding to the fullest extent possible, prior to seeking CPRG funding.



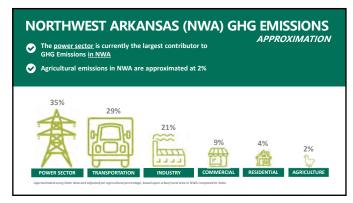








15 16




















PRIORITY ACTION PLAN MEASURES

BUILDINGS

26

28

Develop a residential/commercial/industrial energy efficiency and innovation program to:

- Establish an incentive program for implementation of end-use energy efficiency measures and certified energy-efficient appliances, heating and cooling equipment, and lighting
- Provide incentives for adoption and implementation of up-to-date building energy codes
- Develop voluntary programs and policies that promote energy
 efficiency and vehicle charging, with a focus on buildings in rural and
 LIDAC areas; multi-family residential buildings; commercial buildings;
 and industrial buildings.

NWA

25

PRIORITY ACTION PLAN MEASURES

TRANSPORTATION SECTOR

Develop and implement fleet incentive programs that:



- Incentivize eligible agencies and individual automobile owners to purchase low/no emission vehicles and associated infrastructure, with priority given to LIDAC communities
- Expand supporting infrastructure for electric vehicles

29%

TRANSPORTATION

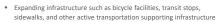
-

Ť<u>v</u>

PRIORITY ACTION PLAN MEASURES

TRANSPORTATION SECTOR

Reduce automobile trips and incentivize more efficient and lower/no emission modes of transportation by:



- Developing and implementing low/no emission ridesharing and ebike programs, with priority given to LIDAC communities
- Update/adopt building/zoning codes to encourage walkable, bikeable, and transit-oriented development.

NSPORTATION

29%

NW

PRIORITY ACTION PLAN MEASURES

TRANSPORTATION SECTOR

27

Implement smart infrastructure that leverage proven technologies to reduce emissions by:

- Upgrading traffic signal infrastructure and support proper use to minimize idling
- Implementation of driver notification systems on roads and parking structures to reduce unnecessary driving and idling



NWA

PRIORITY ACTION PLAN MEASURES

WASTE, WATER, & SUSTAINABLE MATERIALS MANAGEMENT

Develop and implement a waste minimization and management program that reduces carbon emissions, including:

- that reduces carbon emissions, including:

 Providing incentives for community composting programs.
- · Support development of biochar pyrolysis facility.
- · Provide incentives for anaerobic digester facilities for landfills and wastewater treatment.
- Provide incentives for cardboard recycling.
- Provide incentives or a voucher system to improve waste management for rural populations.
- $\boldsymbol{\cdot}$ $\,$ Materials Recovery Facility with end-market transparency.

30

NWA













33



NWA PRIORITY ACTION PLAN SUPPLEMENT Northwest Arkansas Regional Planning Commission December 2023

Olsson Project No. 023-04937